# Luna Orbit Large

REFERENCE PL377



### DESCRIPTION

By the full moon contrasting light arises the Luna Collection, modern compositions with multiple rings of diffuse lighting. Designed under a mystical criteria of patterns, the circular pieces assume a position of high contrast and revolving texture, details that incorporate them as distinctive and eccentric, a bold choice in an interior design concept. Ideal for decorative patterns in walls of modern interior concepts.

Finish shown here Metal PR | Glass 10

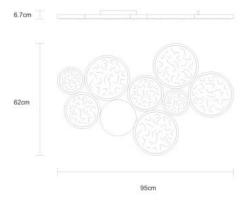
#### Designed and produced by hand in Portugal.

Serip reserves the right to make changes or improvements at any time it deems useful to guarantee the highest quality standards for its products.

#### Hand-finished, some variations may occur.

All the glass models are designed by Serip and exclusively handmade produced, establishing a unique and prestigious feature of the glass handwork art. For this reason, there is the possibility of variation in measures, weight, colour and shape represented.

### **TECHNICAL DRAWING**



#### MEASUREMENTS

FIXTURE SIZE & WEIGHT Width 62cm / 24in Height 7cm / 3in Lenght 95cm / 37in Weight 18kg / 40lb

<u>PACKAGE SIZE & WEIGHT</u> (m)Package 1/2 0.95cm x 0.60cm x 0.95cm =0.54CBM (in)Package 1/2 0.37in x 0.24in x 0.37in =0.03US GAL

CERTIFICATIONS



ELECTRIC FEATURE

Installation Ceilling IP degree IP 20

220-240V 50Hz-60Hz Max Power Consuption 59W

Included Sources Light Sources 1 x LED STRIP Lumens 3970Im Kelvin 3000 CRI 80

#### 110-120V 50Hz-60hZ Max Power Consuption 59W

CARE INSTRUCTIONS

Due to the nature of our exquisite hand applied finishes, wipe clean with a soft, dry cloth or static duster must be used to clean the fixture.

Always avoid the use of harsh chemicals or abrasive cleaners as they may cause damage to the fixture's finish.

Cleaning is limited to the outer surfaces, shades or glass. It is important to ensure that no moisture enters the terminal compartment or reaches any live parts.

As our products are subject to technical modifications, we cannot guarantee, that all information is always up to date. Please contact our <u>technical department</u> with any queries.

#### ENERGY RATING

This luminaire allows lights sources with energy efficiency class





# **GLASS FINISHES**



Clear (10) METAL FINISHES

















Talha (TA)

Black (PR)

Palladium (PL)

Silver (FP)

Silver/White Patina (FP/PB)

Gold (FO) Gold/White Patina (FO/PB)

Copper (CO)



Lead (CH)



# Luna Orbit Corner Small

**REFERENCE AP1463** 



### DESCRIPTION

By the full moon contrasting light arises the Luna Collection, modern compositions with multiple rings of diffuse lighting. Designed under a mystical criteria of patterns, the circular pieces assume a position of high contrast and revolving texture, details that incorporate them as distinctive and eccentric, a bold choice in an interior design concept. Ideal for decorative patterns in walls of modern interior concepts.

Finish shown here Metal TA | Glass 10

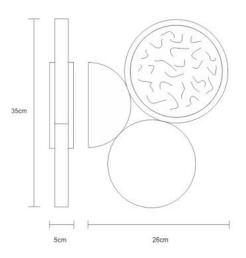
#### Designed and produced by hand in Portugal.

Serip reserves the right to make changes or improvements at any time it deems useful to guarantee the highest quality standards for its products.

#### Hand-finished, some variations may occur.

All the glass models are designed by Serip and exclusively handmade produced, establishing a unique and prestigious feature of the glass handwork art. For this reason, there is the possibility of variation in measures, weight, colour and shape represented.

### **TECHNICAL DRAWING**



MEASUREMENTS Height 35cm / 14in Depth 5cm / 2in Lenght 26cm / 10in Weight 5kg / 11lb

PACKAGE SIZE & WEIGHT (m)Package 1/2 0.64cm x 0.46cm x 0.64cm =0.19CBM (in)Package 1/2 0.25in x 0.18in x 0.25in =0.01US GAL ELECTRIC FEATURE

Installation Ceilling IP degree IP 20

220-240V 50Hz-60Hz Max Power Consuption 8W

Included Sources Light Sources 1 x LED STRIP Lumens 495Im Kelvin 3000 CRI 80

#### 110-120V 50Hz-60hZ Max Power Consuption 8W

CARE INSTRUCTIONS

Due to the nature of our exquisite hand applied finishes, wipe clean with a soft, dry cloth or static duster must be used to clean the fixture.

Always avoid the use of harsh chemicals or abrasive cleaners as they may cause damage to the fixture's finish.

Cleaning is limited to the outer surfaces, shades or glass. It is important to ensure that no moisture enters the terminal compartment or reaches any live parts.

As our products are subject to technical modifications, we cannot guarantee, that all information is always up to date. Please contact our <u>technical department</u> with any queries.

#### ENERGY RATING

This luminaire allows lights sources with energy efficiency class



CERTIFICATIONS

























Copper (CO)

Silver (FP) S

Silver/White Patina (FP/PB)

Lead (CH) Pall

Palladium (PL)

Black (PR) Gold/White Patina (FO/PB)

Gold (FO)



Talha (TA)



# Luna Orbit Corner Medium

**REFERENCE AP1464** 



### DESCRIPTION

By the full moon contrasting light arises the Luna Collection, modern compositions with multiple rings of diffuse lighting. Designed under a mystical criteria of patterns, the circular pieces assume a position of high contrast and revolving texture, details that incorporate them as distinctive and eccentric, a bold choice in an interior design concept. Ideal for decorative patterns in walls of modern interior concepts.

Finish shown here Metal FO/PB | Glass 10

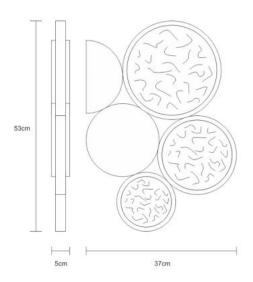
#### Designed and produced by hand in Portugal.

Serip reserves the right to make changes or improvements at any time it deems useful to guarantee the highest quality standards for its products.

#### Hand-finished, some variations may occur.

All the glass models are designed by Serip and exclusively handmade produced, establishing a unique and prestigious feature of the glass handwork art. For this reason, there is the possibility of variation in measures, weight, colour and shape represented.

# **TECHNICAL DRAWING**



MEASUREMENTS Height 53cm / 21in Depth 5cm / 2in Lenght 37cm / 15in Weight 9kg / 20lb

PACKAGE SIZE & WEIGHT (m)Package 1/2 0.64cm x 0.46cm x 0.64cm =0.19CBM (in)Package 1/2 0.25in x 0.18in x 0.25in =0.01US GAL ELECTRIC FEATURE

Installation Ceilling IP degree IP 20

220-240V 50Hz-60Hz Max Power Consuption 23W

Included Sources Light Sources 1 x LED STRIP Lumens 1450lm Kelvin 3000 CRI 80

#### 110-120V 50Hz-60hZ Max Power Consuption 23W

CARE INSTRUCTIONS

Due to the nature of our exquisite hand applied finishes, wipe clean with a soft, dry cloth or static duster must be used to clean the fixture.

Always avoid the use of harsh chemicals or abrasive cleaners as they may cause damage to the fixture's finish.

Cleaning is limited to the outer surfaces, shades or glass. It is important to ensure that no moisture enters the terminal compartment or reaches any live parts.

As our products are subject to technical modifications, we cannot guarantee, that all information is always up to date. Please contact our <u>technical department</u> with any queries.

#### ENERGY RATING

This luminaire allows lights sources with energy efficiency class



CERTIFICATIONS

























Copper (CO)

Silver (FP) S

Silver/White Patina (FP/PB)

Lead (CH) Pall

Palladium (PL)

Black (PR) Gold/White Patina (FO/PB)

Gold (FO)



Talha (TA)



# Luna Orbit Corner Large

**REFERENCE AP1465** 



#### DESCRIPTION

By the full moon contrasting light arises the Luna Collection, modern compositions with multiple rings of diffuse lighting. Designed under a mystical criteria of patterns, the circular pieces assume a position of high contrast and revolving texture, details that incorporate them as distinctive and eccentric, a bold choice in an interior design concept. Ideal for decorative patterns in walls of modern interior concepts.

Finish shown here Metal CO | Glass 10

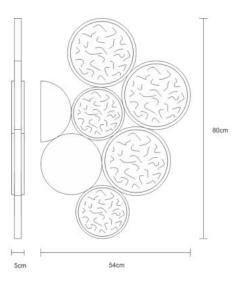
#### Designed and produced by hand in Portugal.

Serip reserves the right to make changes or improvements at any time it deems useful to guarantee the highest quality standards for its products.

#### Hand-finished, some variations may occur.

All the glass models are designed by Serip and exclusively handmade produced, establishing a unique and prestigious feature of the glass handwork art. For this reason, there is the possibility of variation in measures, weight, colour and shape represented.

# **TECHNICAL DRAWING**



MEASUREMENTS Height 93cm / 37in Depth 6cm / 2in Lenght 60cm / 24in Weight 15kg / 33lb

PACKAGE SIZE & WEIGHT (m)Package 1/2 0.95cm x 0.60cm x 0.95cm =0.54CBM (in)Package 1/2 0.37in x 0.24in x 0.37in =0.03US GAL ELECTRIC FEATURE

Installation Ceilling IP degree IP 20

220-240V 50Hz-60Hz Max Power Consuption 40W

Included Sources Light Sources 1 x LED STRIP Lumens 2745Im Kelvin 3000 CRI 80

#### 110-120V 50Hz-60hZ Max Power Consuption 40W

CARE INSTRUCTIONS

Due to the nature of our exquisite hand applied finishes, wipe clean with a soft, dry cloth or static duster must be used to clean the fixture.

Always avoid the use of harsh chemicals or abrasive cleaners as they may cause damage to the fixture's finish.

Cleaning is limited to the outer surfaces, shades or glass. It is important to ensure that no moisture enters the terminal compartment or reaches any live parts.

As our products are subject to technical modifications, we cannot guarantee, that all information is always up to date. Please contact our <u>technical department</u> with any queries.

#### ENERGY RATING

This luminaire allows lights sources with energy efficiency class



CERTIFICATIONS

























Copper (CO)

Silver (FP) S

Silver/White Patina (FP/PB)

Lead (CH) Pall

Palladium (PL)

Black (PR) Gold/White Patina (FO/PB)

Gold (FO)




Talha (TA)



# Luna Moonlight

**REFERENCE CT3392** 



# DESCRIPTION

By the full moon contrasting light arises the Luna Collection, modern compositions with multiple rings of diffuse lighting. Designed under a mystical criteria of patterns, the circular pieces assume a position of high contrast and revolving texture, details that incorporate them as distinctive and eccentric, a bold choice in an interior design concept. Ideal for decorative patterns in walls of modern interior concepts.

Finish shown here Metal CH | Glass 10

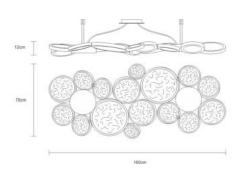
#### Designed and produced by hand in Portugal.

Serip reserves the right to make changes or improvements at any time it deems useful to guarantee the highest quality standards for its products.

#### Hand-finished, some variations may occur.

All the glass models are designed by Serip and exclusively handmade produced, establishing a unique and prestigious feature of the glass handwork art. For this reason, there is the possibility of variation in measures, weight, colour and shape represented.

# **TECHNICAL DRAWING**



#### MEASUREMENTS

FIXTURE SIZE & WEIGHT Width 70cm / 28in Height 12cm / 5in Lenght 160cm / 63in OAH Overall Heigth Min 20cm / 8in OAH Overall Heigth Max 290cm / 114in Weight 50kg / 110lb

<u>PACKAGE SIZE & WEIGHT</u> (m)Package 1/2 0.80cm x 0.67cm x 1.70cm =0.91CBM (in)Package 1/2 0.31in x 0.26in x 0.67in =0.06US GAL

#### CERTIFICATIONS

**€** EÆ[ < € ELECTRIC FEATURE

Installation Ceilling IP degree IP 20

220-240V 50Hz-60Hz Max Power Consuption 123W

Included Sources Light Sources 1 x LED STRIP Lumens 8390lm Kelvin 3000 CRI 80

#### 110-120V 50Hz-60hZ Max Power Consuption 123W

CARE INSTRUCTIONS

Due to the nature of our exquisite hand applied finishes, wipe clean with a soft, dry cloth or static duster must be used to clean the fixture.

Always avoid the use of harsh chemicals or abrasive cleaners as they may cause damage to the fixture's finish.

Cleaning is limited to the outer surfaces, shades or glass. It is important to ensure that no moisture enters the terminal compartment or reaches any live parts.

As our products are subject to technical modifications, we cannot guarantee, that all information is always up to date. Please contact our <u>technical department</u> with any queries.

#### ENERGY RATING

This luminaire allows lights sources with energy efficiency class

























Copper (CO)

Silver (FP) S

Silver/White Patina (FP/PB)

Lead (CH) Pall

Palladium (PL)

Black (PR) Gold/White Patina (FO/PB)

Gold (FO)



Talha (TA)



# Luna Moonbow Two Levels

REFERENCE CT3407



# DESCRIPTION

By the full moon contrasting light arises the Luna Collection, modern compositions with multiple rings of diffuse lighting. Designed under a mystical criteria of patterns, the circular pieces assume a position of high contrast and revolving texture, details that incorporate them as distinctive and eccentric, a bold choice in an interior design concept. Ideal for decorative patterns in walls of modern interior concepts.

Finish shown here Metal FO | Glass 10

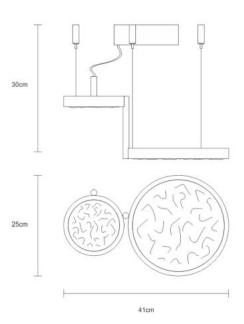
#### Designed and produced by hand in Portugal.

Serip reserves the right to make changes or improvements at any time it deems useful to guarantee the highest quality standards for its products.

Hand-finished, some variations may occur.

All the glass models are designed by Serip and exclusively handmade produced, establishing a unique and prestigious feature of the glass handwork art. For this reason, there is the possibility of variation in measures, weight, colour and shape represented.

# **TECHNICAL DRAWING**



#### MEASUREMENTS

FIXTURE SIZE & WEIGHT Width 25cm / 10in Height 20cm / 8in Lenght 41cm / 16in OAH Overall Heigth Min 30cm / 12in OAH Overall Heigth Max 290cm / 114in Weight 4kg / 10lb

<u>PACKAGE SIZE & WEIGHT</u> (m)Package 1/2 0.64cm x 0.46cm x 0.64cm =0.19CBM (in)Package 1/2 0.25in x 0.18in x 0.25in =0.01US GAL

#### CERTIFICATIONS

**€** EÆ[ < € ELECTRIC FEATURE

Installation Ceilling IP degree IP 20

220-240V 50Hz-60Hz Max Power Consuption 14W

Included Sources Light Sources 1 x LED STRIP Lumens 1000lm Kelvin 3000 CRI 80

#### 110-120V 50Hz-60hZ Max Power Consuption 14W

CARE INSTRUCTIONS

Due to the nature of our exquisite hand applied finishes, wipe clean with a soft, dry cloth or static duster must be used to clean the fixture.

Always avoid the use of harsh chemicals or abrasive cleaners as they may cause damage to the fixture's finish.

Cleaning is limited to the outer surfaces, shades or glass. It is important to ensure that no moisture enters the terminal compartment or reaches any live parts.

As our products are subject to technical modifications, we cannot guarantee, that all information is always up to date. Please contact our <u>technical department</u> with any queries.

#### ENERGY RATING

This luminaire allows lights sources with energy efficiency class

























Copper (CO)

Silver (FP) S

Silver/White Patina (FP/PB)

Lead (CH) Pall

Palladium (PL)

Black (PR) Gold/White Patina (FO/PB)

Gold (FO)



Talha (TA)



# Luna Moonbow Three Levels

REFERENCE CT3406



### DESCRIPTION

By the full moon contrasting light arises the Luna Collection, modern compositions with multiple rings of diffuse lighting. Designed under a mystical criteria of patterns, the circular pieces assume a position of high contrast and revolving texture, details that incorporate them as distinctive and eccentric, a bold choice in an interior design concept. Ideal for decorative patterns in walls of modern interior concepts.

Finish shown here Metal FO | Glass 10

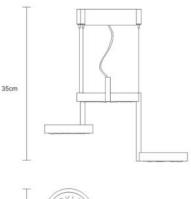
#### Designed and produced by hand in Portugal.

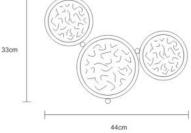
Serip reserves the right to make changes or improvements at any time it deems useful to guarantee the highest quality standards for its products.

#### Hand-finished, some variations may occur.

All the glass models are designed by Serip and exclusively handmade produced, establishing a unique and prestigious feature of the glass handwork art. For this reason, there is the possibility of variation in measures, weight, colour and shape represented.

# **TECHNICAL DRAWING**





#### MEASUREMENTS

FIXTURE SIZE & WEIGHT Width 33cm / 13in Height 26cm / 10in Lenght 44cm / 17in OAH Overall Heigth Min 35cm / 14in OAH Overall Heigth Max 290cm / 114in Weight 4kg / 10lb

<u>PACKAGE SIZE & WEIGHT</u> (m)Package 1/2 0.64cm x 0.46cm x 0.64cm =0.19CBM (in)Package 1/2 0.25in x 0.18in x 0.25in =0.01US GAL

#### CERTIFICATIONS

**€** EÆ[ < € ELECTRIC FEATURE

Installation Ceilling IP degree IP 20

220-240V 50Hz-60Hz Max Power Consuption 17W

Included Sources Light Sources 1 x LED STRIP Lumens 1200lm Kelvin 3000 CRI 80

#### 110-120V 50Hz-60hZ Max Power Consuption 17W

CARE INSTRUCTIONS

Due to the nature of our exquisite hand applied finishes, wipe clean with a soft, dry cloth or static duster must be used to clean the fixture.

Always avoid the use of harsh chemicals or abrasive cleaners as they may cause damage to the fixture's finish.

Cleaning is limited to the outer surfaces, shades or glass. It is important to ensure that no moisture enters the terminal compartment or reaches any live parts.

As our products are subject to technical modifications, we cannot guarantee, that all information is always up to date. Please contact our <u>technical department</u> with any queries.

#### ENERGY RATING

This luminaire allows lights sources with energy efficiency class

























Copper (CO)

Silver (FP) S

Silver/White Patina (FP/PB)

Lead (CH) Pall

Palladium (PL)

Black (PR) Gold/White Patina (FO/PB)

Gold (FO)



Talha (TA)



# Luna Moonbow Seven Levels

**REFERENCE CT3405** 



### DESCRIPTION

By the full moon contrasting light arises the Luna Collection, modern compositions with multiple rings of diffuse lighting. Designed under a mystical criteria of patterns, the circular pieces assume a position of high contrast and revolving texture, details that incorporate them as distinctive and eccentric, a bold choice in an interior design concept. Ideal for decorative patterns in walls of modern interior concepts.

Finish shown here Metal FO | Glass 10

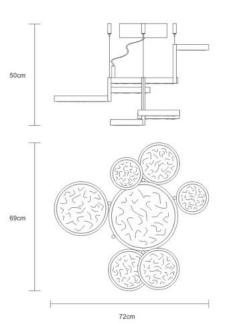
#### Designed and produced by hand in Portugal.

Serip reserves the right to make changes or improvements at any time it deems useful to guarantee the highest quality standards for its products.

#### Hand-finished, some variations may occur.

All the glass models are designed by Serip and exclusively handmade produced, establishing a unique and prestigious feature of the glass handwork art. For this reason, there is the possibility of variation in measures, weight, colour and shape represented.

# **TECHNICAL DRAWING**



#### MEASUREMENTS

FIXTURE SIZE & WEIGHT Width 69cm / 27in Height 37cm / 15in Lenght 72cm / 28in OAH Overall Heigth Min 50cm / 20in OAH Overall Heigth Max 300cm / 118in Weight 18kg / 40lb

<u>PACKAGE SIZE & WEIGHT</u> (m)Package 1/2 0.95cm x 0.77cm x 0.95cm =0.69CBM (in)Package 1/2 0.37in x 0.30in x 0.37in =0.04US GAL

#### CERTIFICATIONS

**€** EÆ[ < € ELECTRIC FEATURE

Installation Ceilling IP degree IP 20

220-240V 50Hz-60Hz Max Power Consuption 51W

Included Sources Light Sources 1 x LED STRIP Lumens 3500lm Kelvin 3000 CRI 80

#### 110-120V 50Hz-60hZ Max Power Consuption 51W

CARE INSTRUCTIONS

Due to the nature of our exquisite hand applied finishes, wipe clean with a soft, dry cloth or static duster must be used to clean the fixture.

Always avoid the use of harsh chemicals or abrasive cleaners as they may cause damage to the fixture's finish.

Cleaning is limited to the outer surfaces, shades or glass. It is important to ensure that no moisture enters the terminal compartment or reaches any live parts.

As our products are subject to technical modifications, we cannot guarantee, that all information is always up to date. Please contact our <u>technical department</u> with any queries.

#### ENERGY RATING

This luminaire allows lights sources with energy efficiency class

























Copper (CO)

Silver (FP) S

Silver/White Patina (FP/PB)

Lead (CH) Pall

Palladium (PL)

Black (PR) Gold/White Patina (FO/PB)

Gold (FO)



Talha (TA)



# Luna Clover Organic

REFERENCE CT3355



#### DESCRIPTION

By the full moon contrasting light arises the Luna Collection, modern compositions with multiple rings of diffuse lighting. Designed under a mystical criteria of patterns, the circular pieces assume a position of high contrast and revolving texture, details that incorporate them as distinctive and eccentric, a bold choice in an interior design concept. Ideal for decorative patterns in walls of modern interior concepts.

Finish shown here Metal FO | Glass 10

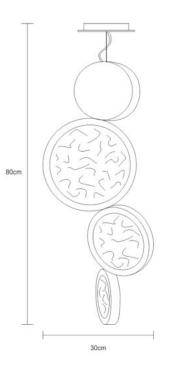
#### Designed and produced by hand in Portugal.

Serip reserves the right to make changes or improvements at any time it deems useful to guarantee the highest quality standards for its products.

#### Hand-finished, some variations may occur.

All the glass models are designed by Serip and exclusively handmade produced, establishing a unique and prestigious feature of the glass handwork art. For this reason, there is the possibility of variation in measures, weight, colour and shape represented.

# TECHNICAL DRAWING



MEASUREMENTS Height 75cm / 30in OAH Overall Heigth Min 80cm / 31in OAH Overall Heigth Max 375cm / 148in Weight 10kg / 22lb

<u>PACKAGE SIZE & WEIGHT</u> (m)Package 1/2 0.64cm x 0.46cm x 0.64cm =0.19CBM (in)Package 1/2 0.25in x 0.18in x 0.25in =0.01US GAL ELECTRIC FEATURE

Installation Ceilling IP degree IP 20

220-240V 50Hz-60Hz Max Power Consuption 23W

Included Sources Light Sources 1 x LED STRIP Lumens 1450Im Kelvin 3000 CRI 80

#### 110-120V 50Hz-60hZ Max Power Consuption 23W

CARE INSTRUCTIONS

Due to the nature of our exquisite hand applied finishes, wipe clean with a soft, dry cloth or static duster must be used to clean the fixture.

Always avoid the use of harsh chemicals or abrasive cleaners as they may cause damage to the fixture's finish.

Cleaning is limited to the outer surfaces, shades or glass. It is important to ensure that no moisture enters the terminal compartment or reaches any live parts.

As our products are subject to technical modifications, we cannot guarantee, that all information is always up to date. Please contact our <u>technical department</u> with any queries.

#### ENERGY RATING

This luminaire allows lights sources with energy efficiency class



CERTIFICATIONS

**€** EÆ[ < €





















Copper (CO)

Silver (FP) S

Silver/White Patina (FP/PB)

Lead (CH) Pall

Palladium (PL)

Black (PR) Gold/White Patina (FO/PB)

Gold (FO)



Talha (TA)



# Luna Clover Original REFERENCE CT3356



### DESCRIPTION

By the full moon contrasting light arises the Luna Collection, modern compositions with multiple rings of diffuse lighting. Designed under a mystical criteria of patterns, the circular pieces assume a position of high contrast and revolving texture, details that incorporate them as distinctive and eccentric, a bold choice in an interior design concept. Ideal for decorative patterns in walls of modern interior concepts.

Finish shown here Metal FO | Glass 10

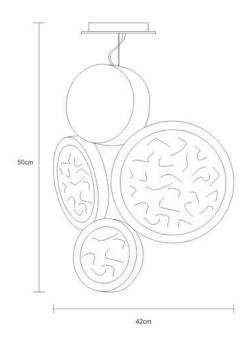
#### Designed and produced by hand in Portugal.

Serip reserves the right to make changes or improvements at any time it deems useful to guarantee the highest quality standards for its products.

#### Hand-finished, some variations may occur.

All the glass models are designed by Serip and exclusively handmade produced, establishing a unique and prestigious feature of the glass handwork art. For this reason, there is the possibility of variation in measures, weight, colour and shape represented.

### **TECHNICAL DRAWING**



MEASUREMENTS Height 45cm / 18in OAH Overall Heigth Min 50cm / 20in OAH Overall Heigth Max 345cm / 136in Weight 10kg / 22lb

<u>PACKAGE SIZE & WEIGHT</u> (m)Package 1/2 0.64cm x 0.46cm x 0.64cm =0.19CBM (in)Package 1/2 0.25in x 0.18in x 0.25in =0.01US GAL ELECTRIC FEATURE

Installation Ceilling IP degree IP 20

220-240V 50Hz-60Hz Max Power Consuption 23W

Included Sources Light Sources 1 x LED STRIP Lumens 1450Im Kelvin 3000 CRI 80

#### 110-120V 50Hz-60hZ Max Power Consuption 23W

CARE INSTRUCTIONS

Due to the nature of our exquisite hand applied finishes, wipe clean with a soft, dry cloth or static duster must be used to clean the fixture.

Always avoid the use of harsh chemicals or abrasive cleaners as they may cause damage to the fixture's finish.

Cleaning is limited to the outer surfaces, shades or glass. It is important to ensure that no moisture enters the terminal compartment or reaches any live parts.

As our products are subject to technical modifications, we cannot guarantee, that all information is always up to date. Please contact our <u>technical department</u> with any queries.

#### ENERGY RATING

This luminaire allows lights sources with energy efficiency class



CERTIFICATIONS

**€** EÆ[ < €























Copper (CO)

Silver (FP) S

Silver/White Patina (FP/PB)

Lead (CH) Pall

Palladium (PL)

Black (PR) Gold/White Patina (FO/PB)

Gold (FO)



Talha (TA)



# Luna Clover Four Line REFERENCE CT3357



#### DESCRIPTION

By the full moon contrasting light arises the Luna Collection, modern compositions with multiple rings of diffuse lighting. Designed under a mystical criteria of patterns, the circular pieces assume a position of high contrast and revolving texture, details that incorporate them as distinctive and eccentric, a bold choice in an interior design concept. Ideal for decorative patterns in walls of modern interior concepts.

Finish shown here Metal FO | Glass 10

#### Designed and produced by hand in Portugal.

Serip reserves the right to make changes or improvements at any time it deems useful to guarantee the highest quality standards for its products.

#### Hand-finished, some variations may occur.

All the glass models are designed by Serip and exclusively handmade produced, establishing a unique and prestigious feature of the glass handwork art. For this reason, there is the possibility of variation in measures, weight, colour and shape represented.

# **TECHNICAL DRAWING**



MEASUREMENTS Height 78cm / 31in OAH Overall Heigth Min 85cm / 33in OAH Overall Heigth Max 370cm / 146in Weight 10kg / 22lb

<u>PACKAGE SIZE & WEIGHT</u> (m)Package 1/2 0.64cm x 0.46cm x 0.64cm =0.19CBM (in)Package 1/2 0.25in x 0.18in x 0.25in =0.01US GAL ELECTRIC FEATURE

Installation Ceilling IP degree IP 20

220-240V 50Hz-60Hz Max Power Consuption 23W

Included Sources Light Sources 1 x LED STRIP Lumens 1450Im Kelvin 3000 CRI 80

#### 110-120V 50Hz-60hZ Max Power Consuption 23W

CARE INSTRUCTIONS

Due to the nature of our exquisite hand applied finishes, wipe clean with a soft, dry cloth or static duster must be used to clean the fixture.

Always avoid the use of harsh chemicals or abrasive cleaners as they may cause damage to the fixture's finish.

Cleaning is limited to the outer surfaces, shades or glass. It is important to ensure that no moisture enters the terminal compartment or reaches any live parts.

As our products are subject to technical modifications, we cannot guarantee, that all information is always up to date. Please contact our <u>technical department</u> with any queries.

#### ENERGY RATING

This luminaire allows lights sources with energy efficiency class



CERTIFICATIONS

**€** EÆ[ < €























Copper (CO)

Silver (FP) S

Silver/White Patina (FP/PB)

Lead (CH) Pall

Palladium (PL)

Black (PR) Gold/White Patina (FO/PB)

Gold (FO)



Talha (TA)



# Luna Eclipse

REFERENCE 6040



### DESCRIPTION

By the full moon contrasting light arises the Luna Collection, modern compositions with multiple rings of diffuse lighting. Designed under a mystical criteria of patterns, the circular pieces assume a position of high contrast and revolving texture, details that incorporate them as distinctive and eccentric, a bold choice in an interior design concept. Ideal for decorative patterns in walls of modern interior concepts.

Finish shown here Metal PR | Glass 10

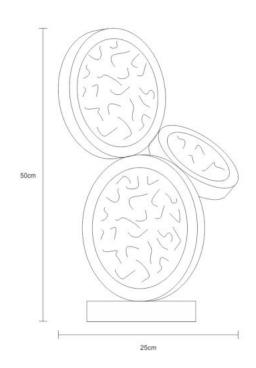
#### Designed and produced by hand in Portugal.

Serip reserves the right to make changes or improvements at any time it deems useful to guarantee the highest quality standards for its products.

#### Hand-finished, some variations may occur.

All the glass models are designed by Serip and exclusively handmade produced, establishing a unique and prestigious feature of the glass handwork art. For this reason, there is the possibility of variation in measures, weight, colour and shape represented.

# **TECHNICAL DRAWING**



MEASUREMENTS Height 50cm / 20in Weight 8kg / 18lb

<u>PACKAGE SIZE & WEIGHT</u> (m)Package 1/2 0.64cm x 0.46cm x 0.64cm =0.19CBM (in)Package 1/2 0.25in x 0.18in x 0.25in =0.01US GAL ELECTRIC FEATURE

Installation Table Lamp IP degree IP 20

220-240V 50Hz-60Hz Max Power Consuption 21W

Included Sources Light Sources 1 x LED STRIP Lumens 1450lm Kelvin 3000 CRI 80

110-120V 50Hz-60hZ Max Power Consuption 21W

CARE INSTRUCTIONS

Due to the nature of our exquisite hand applied finishes, wipe clean with a soft, dry cloth or static duster must be used to clean the fixture.

Always avoid the use of harsh chemicals or abrasive cleaners as they may cause damage to the fixture's finish.

Cleaning is limited to the outer surfaces, shades or glass. It is important to ensure that no moisture enters the terminal compartment or reaches any live parts.

As our products are subject to technical modifications, we cannot guarantee, that all information is always up to date. Please contact our <u>technical department</u> with any queries.

#### ENERGY RATING

This luminaire allows lights sources with energy efficiency class



#### CERTIFICATIONS

**€** EÆ[ < €























Copper (CO)

Silver (FP) S

Silver/White Patina (FP/PB)

Lead (CH) Pall

Palladium (PL)

Black (PR) Gold/White Patina (FO/PB)

Gold (FO)



Talha (TA)



## Luna Orbit Small REFERENCE AP1458



### DESCRIPTION

By the full moon contrasting light arises the Luna Collection, modern compositions with multiple rings of diffuse lighting. Designed under a mystical criteria of patterns, the circular pieces assume a position of high contrast and revolving texture, details that incorporate them as distinctive and eccentric, a bold choice in an interior design concept. Ideal for decorative patterns in walls of modern interior concepts.

Finish shown here Metal FO/PB | Glass 10

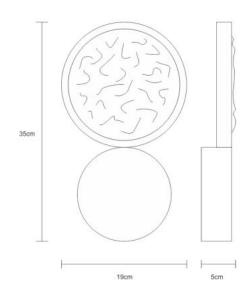
#### Designed and produced by hand in Portugal.

Serip reserves the right to make changes or improvements at any time it deems useful to guarantee the highest quality standards for its products.

#### Hand-finished, some variations may occur.

All the glass models are designed by Serip and exclusively handmade produced, establishing a unique and prestigious feature of the glass handwork art. For this reason, there is the possibility of variation in measures, weight, colour and shape represented.

## **TECHNICAL DRAWING**



MEASUREMENTS Height 35cm / 14in Depth 5cm / 2in Lenght 19cm / 7in Weight 3kg / 7lb

PACKAGE SIZE & WEIGHT (m)Package 1/2 0.64cm x 0.46cm x 0.64cm =0.19CBM (in)Package 1/2 0.25in x 0.18in x 0.25in =0.01US GAL ELECTRIC FEATURE

Installation Wall IP degree IP 20

220-240V 50Hz-60Hz Max Power Consuption 8W

Included Sources Light Sources 1 x LED STRIP Lumens 495Im Kelvin 3000 CRI 80

#### 110-120V 50Hz-60hZ Max Power Consuption 8W

CARE INSTRUCTIONS

Due to the nature of our exquisite hand applied finishes, wipe clean with a soft, dry cloth or static duster must be used to clean the fixture.

Always avoid the use of harsh chemicals or abrasive cleaners as they may cause damage to the fixture's finish.

Cleaning is limited to the outer surfaces, shades or glass. It is important to ensure that no moisture enters the terminal compartment or reaches any live parts.

As our products are subject to technical modifications, we cannot guarantee, that all information is always up to date. Please contact our <u>technical department</u> with any queries.

#### ENERGY RATING

This luminaire allows lights sources with energy efficiency class



CERTIFICATIONS





# **GLASS FINISHES**



Clear (10) METAL FINISHES

















Talha (TA)

Black (PR)

Palladium (PL)

Silver (FP)

Silver/White Patina (FP/PB)

Gold (FO) Gold/White Patina (FO/PB)

Copper (CO)



Lead (CH)



## Luna Orbit Medium REFERENCE AP1459



#### DESCRIPTION

By the full moon contrasting light arises the Luna Collection, modern compositions with multiple rings of diffuse lighting. Designed under a mystical criteria of patterns, the circular pieces assume a position of high contrast and revolving texture, details that incorporate them as distinctive and eccentric, a bold choice in an interior design concept. Ideal for decorative patterns in walls of modern interior concepts.

Finish shown here Metal FP | Glass 10

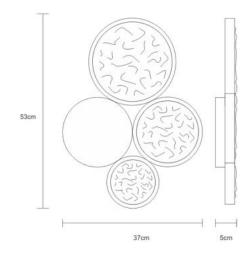
#### Designed and produced by hand in Portugal.

Serip reserves the right to make changes or improvements at any time it deems useful to guarantee the highest quality standards for its products.

#### Hand-finished, some variations may occur.

All the glass models are designed by Serip and exclusively handmade produced, establishing a unique and prestigious feature of the glass handwork art. For this reason, there is the possibility of variation in measures, weight, colour and shape represented.

# TECHNICAL DRAWING



MEASUREMENTS Height 53cm / 21in Depth 5cm / 2in Lenght 37cm / 15in Weight 7kg / 15lb

PACKAGE SIZE & WEIGHT (m)Package 1/2 0.64cm x 0.46cm x 0.64cm =0.19CBM (in)Package 1/2 0.25in x 0.18in x 0.25in =0.01US GAL ELECTRIC FEATURE

Installation Wall IP degree IP 20

220-240V 50Hz-60Hz Max Power Consuption 23W

Included Sources Light Sources 1 x LED STRIP Lumens 1450lm Kelvin 3000 CRI 80

#### 110-120V 50Hz-60hZ Max Power Consuption 23W

CARE INSTRUCTIONS

Due to the nature of our exquisite hand applied finishes, wipe clean with a soft, dry cloth or static duster must be used to clean the fixture.

Always avoid the use of harsh chemicals or abrasive cleaners as they may cause damage to the fixture's finish.

Cleaning is limited to the outer surfaces, shades or glass. It is important to ensure that no moisture enters the terminal compartment or reaches any live parts.

As our products are subject to technical modifications, we cannot guarantee, that all information is always up to date. Please contact our <u>technical department</u> with any queries.

#### ENERGY RATING

This luminaire allows lights sources with energy efficiency class



CERTIFICATIONS





# **GLASS FINISHES**



Clear (10) METAL FINISHES

















Talha (TA)

Black (PR)

Palladium (PL)

Silver (FP)

Silver/White Patina (FP/PB)

Gold (FO) Gold/White Patina (FO/PB)

Copper (CO)



Lead (CH)



# Luna Orbit Large

REFERENCE AP1460



### DESCRIPTION

By the full moon contrasting light arises the Luna Collection, modern compositions with multiple rings of diffuse lighting. Designed under a mystical criteria of patterns, the circular pieces assume a position of high contrast and revolving texture, details that incorporate them as distinctive and eccentric, a bold choice in an interior design concept. Ideal for decorative patterns in walls of modern interior concepts.

Finish shown here Metal PR | Glass 10

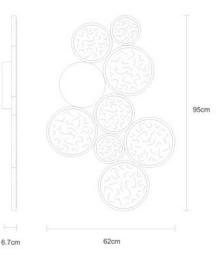
#### Designed and produced by hand in Portugal.

Serip reserves the right to make changes or improvements at any time it deems useful to guarantee the highest quality standards for its products.

#### Hand-finished, some variations may occur.

All the glass models are designed by Serip and exclusively handmade produced, establishing a unique and prestigious feature of the glass handwork art. For this reason, there is the possibility of variation in measures, weight, colour and shape represented.

# TECHNICAL DRAWING



MEASUREMENTS Height 95cm / 37in Depth 6cm / 2in Lenght 62cm / 24in Weight 18kg / 40lb

PACKAGE SIZE & WEIGHT (m)Package 1/2 0.95cm x 0.77cm x 0.95cm =0.69CBM (in)Package 1/2 0.37in x 0.30in x 0.37in =0.04US GAL ELECTRIC FEATURE

Installation Wall IP degree IP 20

220-240V 50Hz-60Hz Max Power Consuption 59W

Included Sources Light Sources 1 x LED STRIP Lumens 3970Im Kelvin 3000 CRI 80

#### 110-120V 50Hz-60hZ Max Power Consuption 59W

CARE INSTRUCTIONS

Due to the nature of our exquisite hand applied finishes, wipe clean with a soft, dry cloth or static duster must be used to clean the fixture.

Always avoid the use of harsh chemicals or abrasive cleaners as they may cause damage to the fixture's finish.

Cleaning is limited to the outer surfaces, shades or glass. It is important to ensure that no moisture enters the terminal compartment or reaches any live parts.

As our products are subject to technical modifications, we cannot guarantee, that all information is always up to date. Please contact our <u>technical department</u> with any queries.

#### ENERGY RATING

This luminaire allows lights sources with energy efficiency class



#### CERTIFICATIONS





# **GLASS FINISHES**



Clear (10) METAL FINISHES

















Talha (TA)

Black (PR)

Palladium (PL)

Silver (FP)

Silver/White Patina (FP/PB)

Gold (FO) Gold/White Patina (FO/PB)

Copper (CO)



Lead (CH)



# Luna Dream Catcher

REFERENCE PL371



### DESCRIPTION

By the full moon contrasting light arises the Luna Collection, modern compositions with multiple rings of diffuse lighting. Designed under a mystical criteria of patterns, the circular pieces assume a position of high contrast and revolving texture, details that incorporate them as distinctive and eccentric, a bold choice in an interior design concept. Ideal for decorative patterns in walls of modern interior concepts.

Finish shown here Metal FO | Glass 10

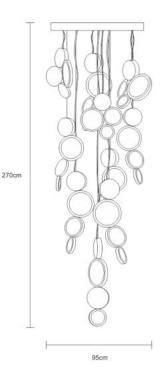
#### Designed and produced by hand in Portugal.

Serip reserves the right to make changes or improvements at any time it deems useful to guarantee the highest quality standards for its products.

#### Hand-finished, some variations may occur.

All the glass models are designed by Serip and exclusively handmade produced, establishing a unique and prestigious feature of the glass handwork art. For this reason, there is the possibility of variation in measures, weight, colour and shape represented.

### **TECHNICAL DRAWING**



MEASUREMENTS Height 270cm / 106in Weight 120kg / 265lb

<u>PACKAGE SIZE & WEIGHT</u> (m)Package 1/2 1.18cm x 1.00cm x 1.20cm =1.42CBM (in)Package 1/2 0.46in x 0.39in x 0.47in =0.09US GAL ELECTRIC FEATURE

Installation Ceilling IP degree IP 20

220-240V 50Hz-60Hz Max Power Consuption 204W

Included Sources Light Sources 1 x LED STRIP Lumens 14490lm Kelvin 3000 CRI 80

110-120V 50Hz-60hZ Max Power Consuption 204W

CARE INSTRUCTIONS

Due to the nature of our exquisite hand applied finishes, wipe clean with a soft, dry cloth or static duster must be used to clean the fixture.

Always avoid the use of harsh chemicals or abrasive cleaners as they may cause damage to the fixture's finish.

Cleaning is limited to the outer surfaces, shades or glass. It is important to ensure that no moisture enters the terminal compartment or reaches any live parts.

As our products are subject to technical modifications, we cannot guarantee, that all information is always up to date. Please contact our <u>technical department</u> with any queries.

#### ENERGY RATING

This luminaire allows lights sources with energy efficiency class



CERTIFICATIONS

**€** EÆ[ < €



## **GLASS FINISHES**



Talha (TA)

**Note** The canopy has only the base finish colour. The metal finish is without patina or texture of another tone. Except for Talha and Black finishes.