Aqua Dome Medium

REFERENCE CT3345/1



DESCRIPTION

Inspired by Winter water drops. The Aqua Collection is an iconic set of the Serip family, both by its element of inspiration and by its inherent association with our identity, expressing a strong connection to our main inspiration source, nature. The bronze structure expands in entangled branches that lead to floating glass pieces, a characteristic that concedes an airy touch together with its delicate and elegant look, concepts visible in the smallest detail of the glass drops. Through several chromatic choices and design options, the Aqua Collection presents itself as an exquisite nature-inspired piece, perfect for any concept.

Finish shown here Metal FO | Glass 10

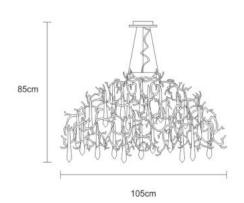
Designed and produced by hand in Portugal.

Serip reserves the right to make changes or improvements at any time it deems useful to guarantee the highest quality standards for its products.

Hand-finished, some variations may occur.

All the glass models are designed by Serip and exclusively handmade produced, establishing a unique and prestigious feature of the glass handwork art. For this reason, there is the possibility of variation in measures, weight, colour and shape represented.

TECHNICAL DRAWING



SERIP

MEASUREMENTS Height 70cm / 28in OAH Overall Heigth Min 85cm / 33in OAH Overall Heigth Max 350cm / 138in Weight 28kg / 62lb

PACKAGE SIZE & WEIGHT
(m)Package 1/2 1.18cm x 1.00cm x 1.20cm
=1.42CBM
(in)Package 1/2 0.46in x 0.39in x 0.47in
=50.00US GAL

ELECTRIC FEATURE

Installation Ceilling IP degree IP 20

220-240V 50Hz-60Hz
Max Power Consuption 10W
Light Sources
1 x LED

Included Sources
Light Sources
1 x LED
Lumens 1000lm
Kelvin 3000
CRI 80

110-120V 50Hz-60hZ Max Power Consuption 10W Light Sources 1 x LED

Included Sources
Light Sources
1 x LED
Lumens 1000lm
Kelvin 3000
CRI 80

NS CARE INSTRUCTIONS

Due to the nature of our exquisite hand applied finishes, wipe clean with a soft, dry cloth or static duster must be used to clean the fixture.

Always avoid the use of harsh chemicals or abrasive cleaners as they may cause damage to the fixture's finish.

Cleaning is limited to the outer surfaces, shades or glass. It is important to ensure that no moisture enters the terminal compartment or reaches any live parts.

As our products are subject to technical modifications, we cannot guarantee, that all information is always up to date. Please contact our technical department with any queries.

ENERGY RATING

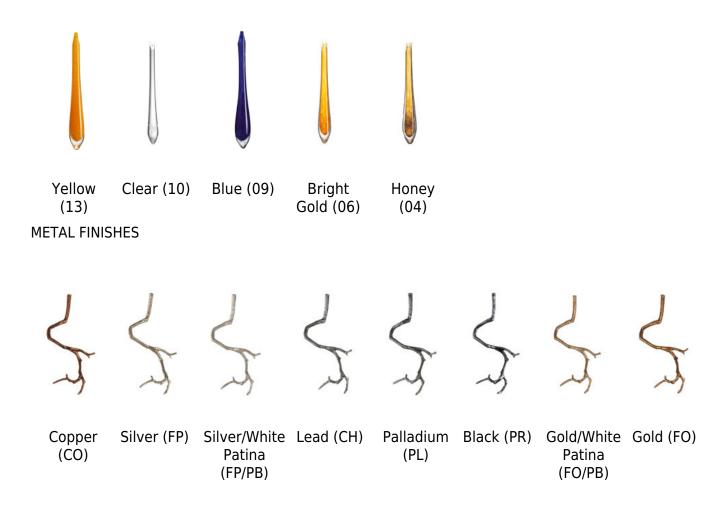
This luminaire allows lights sources with energy efficiency class



CERTIFICATIONS









Aqua Makrama

REFERENCE CT3373/8



DESCRIPTION

Inspired by Winter water drops. The Aqua Collection is an iconic set of the Serip family, both by its element of inspiration and by its inherent association with our identity, expressing a strong connection to our main inspiration source, nature. The bronze structure expands in entangled branches that lead to floating glass pieces, a characteristic that concedes an airy touch together with its delicate and elegant look, concepts visible in the smallest detail of the glass drops. Through several chromatic choices and design options, the Aqua Collection presents itself as an exquisite nature-inspired piece, perfect for any concept.

Finish shown here Metal FP | Glass 10

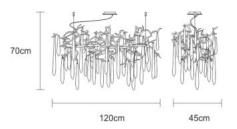
Designed and produced by hand in Portugal.

Serip reserves the right to make changes or improvements at any time it deems useful to guarantee the highest quality standards for its products.

Hand-finished, some variations may occur.

All the glass models are designed by Serip and exclusively handmade produced, establishing a unique and prestigious feature of the glass handwork art. For this reason, there is the possibility of variation in measures, weight, colour and shape represented.

TECHNICAL DRAWING



SERIP

MEASUREMENTS

FIXTURE SIZE & WEIGHT
Width 45cm / 18in
Height 65cm / 26in
Lenght 120cm / 47in
OAH Overall Heigth Min 75cm / 30in

OAH Overall Heigth Max 350cm / 138in

Weight 24kg / 53lb

PACKAGE SIZE & WEIGHT

(m)Package 1/2 1.20cm x 0.77cm x 1.20cm = 1.11CBM

(in)Package 1/2 0.47in x 0.30in x 0.47in = 39.15US GAL

ELECTRIC FEATURE

Installation Ceilling IP degree IP 20

220-240V 50Hz-60Hz Max Power Consuption 320W Light Sources 8 x G9 Max 40W

Included Sources Light Sources 8 x G9 LED 2W Lumens 1840lm Kelvin 3000 CRI 80

Optional Sources Light Sources 8 x G9 LED 3W Lumens 2400lm Kelvin 3000 CRI 80

110-120V 50Hz-60hZ Max Power Consuption 320W Light Sources 8 x G9 Max 40W

CERTIFICATIONS











CARE INSTRUCTIONS

Due to the nature of our exquisite hand applied finishes, wipe clean with a soft, dry cloth or static duster must be used to clean the fixture.

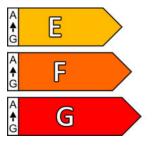
Always avoid the use of harsh chemicals or abrasive cleaners as they may cause damage to the fixture's finish.

Cleaning is limited to the outer surfaces, shades or glass. It is important to ensure that no moisture enters the terminal compartment or reaches any live parts.


As our products are subject to technical modifications, we cannot guarantee, that all information is always up to date. Please contact our technical department with any queries.

ENERGY RATING

This luminaire allows lights sources with energy efficiency class









Aqua Salix

REFERENCE AP1414/2



DESCRIPTION

Inspired by Winter water drops. The Aqua Collection is an iconic set of the Serip family, both by its element of inspiration and by its inherent association with our identity, expressing a strong connection to our main inspiration source, nature. The bronze structure expands in entangled branches that lead to floating glass pieces, a characteristic that concedes an airy touch together with its delicate and elegant look, concepts visible in the smallest detail of the glass drops. Through several chromatic choices and design options, the Aqua Collection presents itself as an exquisite nature-inspired piece, perfect for any concept.

Finish shown here Metal FO | Glass 10+42

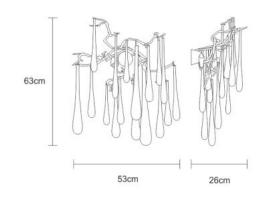
Designed and produced by hand in Portugal.

Serip reserves the right to make changes or improvements at any time it deems useful to guarantee the highest quality standards for its products.

Hand-finished, some variations may occur.

All the glass models are designed by Serip and exclusively handmade produced, establishing a unique and prestigious feature of the glass handwork art. For this reason, there is the possibility of variation in measures, weight, colour and shape represented.

TECHNICAL DRAWING



MEASUREMENTS

FIXTURE SIZE & WEIGHT Width 53cm / 21in Height 63cm / 25in Depth 26cm / 10in Weight 5kg / 11lb

PACKAGE SIZE & WEIGHT
(m)Package 1/2 0.64cm x 0.46cm x 0.64cm
=0.19CBM
(in)Package 1/2 0.25in x 0.18in x 0.25in
=6.65US GAL

ELECTRIC FEATURE

Installation Wall IP degree IP 20

220-240V 50Hz-60Hz Max Power Consuption 80W Light Sources 2 x G9 Max 40W

Included Sources Light Sources 2 x G9 LED 2W Lumens 460lm Kelvin 3000 CRI 80

Optional Sources Light Sources 2 x G9 LED 3W Lumens 600lm Kelvin 3000 CRI 80

110-120V 50Hz-60hZ Max Power Consuption 80W Light Sources 2 x G9 Max 40W



CERTIFICATIONS





CARE INSTRUCTIONS

Due to the nature of our exquisite hand applied finishes, wipe clean with a soft, dry cloth or static duster must be used to clean the fixture.

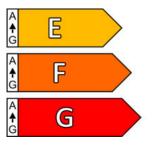
Always avoid the use of harsh chemicals or abrasive cleaners as they may cause damage to the fixture's finish.

Cleaning is limited to the outer surfaces, shades or glass. It is important to ensure that no moisture enters the terminal compartment or reaches any live parts.


As our products are subject to technical modifications, we cannot guarantee, that all information is always up to date. Please contact our technical department with any queries.

ENERGY RATING

This luminaire allows lights sources with energy efficiency class









Aqua Mantle

REFERENCE CT3412/8



DESCRIPTION

Inspired by Winter water drops. The Aqua Collection is an iconic set of the Serip family, both by its element of inspiration and by its inherent association with our identity, expressing a strong connection to our main inspiration source, nature. The bronze structure expands in entangled branches that lead to floating glass pieces, a characteristic that concedes an airy touch together with its delicate and elegant look, concepts visible in the smallest detail of the glass drops. Through several chromatic choices and design options, the Aqua Collection presents itself as an exquisite nature-inspired piece, perfect for any concept.

Finish shown here Metal FO | Glass 10+43

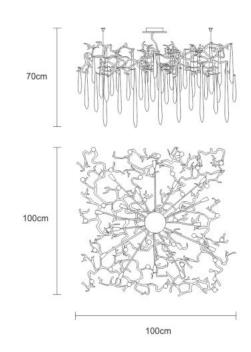
Designed and produced by hand in Portugal.

Serip reserves the right to make changes or improvements at any time it deems useful to guarantee the highest quality standards for its products.

Hand-finished, some variations may occur.

All the glass models are designed by Serip and exclusively handmade produced, establishing a unique and prestigious feature of the glass handwork art. For this reason, there is the possibility of variation in measures, weight, colour and shape represented.

TECHNICAL DRAWING



SERIP

MEASUREMENTS

FIXTURE SIZE & WEIGHT
Width 100cm / 39in
Height 60cm / 24in
Lenght 120cm / 47in
OAH Overall Heigth Min 70cm / 28in
OAH Overall Heigth Max 350cm / 138in
Weight 35kg / 77lb

PACKAGE SIZE & WEIGHT

(m)Package 1/2 1.15cm x 0.77cm x 1.15cm =1.02CBM

(in)Package 1/2 0.45in x 0.30in x 0.45in =35.96US GAL

ELECTRIC FEATURE

Installation Ceilling IP degree IP 20

220-240V 50Hz-60Hz Max Power Consuption 320W Light Sources 8 x G9 Max 40W

Included Sources Light Sources 8 x G9 LED 2W Lumens 1840lm Kelvin 3000 CRI 80

Optional Sources Light Sources 8 x G9 LED 3W Lumens 2400lm Kelvin 3000 CRI 80

110-120V 50Hz-60hZ Max Power Consuption 320W Light Sources 8 x G9 Max 40W

CERTIFICATIONS







CARE INSTRUCTIONS

Due to the nature of our exquisite hand applied finishes, wipe clean with a soft, dry cloth or static duster must be used to clean the fixture.


Always avoid the use of harsh chemicals or abrasive cleaners as they may cause damage to the fixture's finish.

Cleaning is limited to the outer surfaces, shades or glass. It is important to ensure that no moisture enters the terminal compartment or reaches any live parts.


As our products are subject to technical modifications, we cannot guarantee, that all information is always up to date. Please contact our technical department with any queries.

ENERGY RATING

This luminaire allows lights sources with energy efficiency class









Aqua Tejo

REFERENCE AP1445/1



DESCRIPTION

Inspired by Winter water drops. The Aqua Collection is an iconic set of the Serip family, both by its element of inspiration and by its inherent association with our identity, expressing a strong connection to our main inspiration source, nature. The bronze structure expands in entangled branches that lead to floating glass pieces, a characteristic that concedes an airy touch together with its delicate and elegant look, concepts visible in the smallest detail of the glass drops. Through several chromatic choices and design options, the Aqua Collection presents itself as an exquisite nature-inspired piece, perfect for any concept.

Finish shown here Metal FO | Glass 04+10+39+42

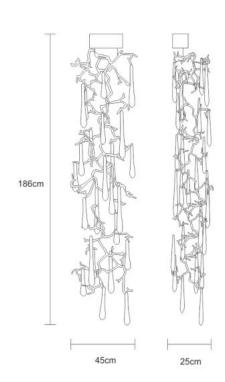
Designed and produced by hand in Portugal.

Serip reserves the right to make changes or improvements at any time it deems useful to guarantee the highest quality standards for its products.

Hand-finished, some variations may occur.

All the glass models are designed by Serip and exclusively handmade produced, establishing a unique and prestigious feature of the glass handwork art. For this reason, there is the possibility of variation in measures, weight, colour and shape represented.

TECHNICAL DRAWING



SERIP

MEASUREMENTS

FIXTURE SIZE & WEIGHT
Width 45cm / 18in
Height 175cm / 69in
Depth 25cm / 10in
OAH Overall Heigth Min 185cm / 73in

OAH Overall Heigth Max 465cm / 183in

Weight 12kg / 26lb

PACKAGE SIZE & WEIGHT

(m)Package 1/2 0.80cm x 0.60cm x 1.65cm = 0.79CBM

(in)Package 1/2 0.31in x 0.24in x 0.65in =27.97US GAL

ELECTRIC FEATURE

Installation Wall IP degree IP 20

220-240V 50Hz-60Hz Max Power Consuption 50W Light Sources 1 x GU10 Max 50W

Included Sources Light Sources 1 x GU10 LED 6W Lumens 230Im Kelvin 3000

CRI 90

110-120V 50Hz-60hZ Max Power Consuption 50W Light Sources 1 x GU10 Max 50W

CARE INSTRUCTIONS

Due to the nature of our exquisite hand applied finishes, wipe clean with a soft, dry cloth or static duster must be used to clean the fixture.

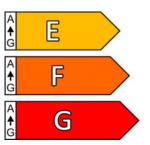
Always avoid the use of harsh chemicals or abrasive cleaners as they may cause damage to the fixture's finish.

Cleaning is limited to the outer surfaces, shades or glass. It is important to ensure that no moisture enters the terminal compartment or reaches any live parts.

As our products are subject to technical modifications, we cannot guarantee, that all information is always up to date. Please contact our technical department with any queries.

ENERGY RATING

This luminaire allows lights sources with energy efficiency class



CERTIFICATIONS

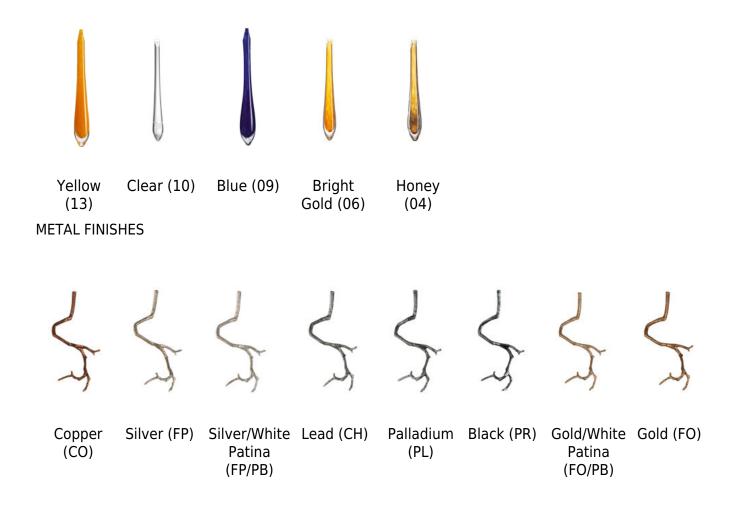














Note The canopy has only the base finish colour. The metal finish is without patina or texture of another tone. Except for Talha and Black finishes.

Aqua Empire Large

REFERENCE CT3258/15



DESCRIPTION

Inspired by Winter water drops. The Aqua Collection is an iconic set of the Serip family, both by its element of inspiration and by its inherent association with our identity, expressing a strong connection to our main inspiration source, nature. The bronze structure expands in entangled branches that lead to floating glass pieces, a characteristic that concedes an airy touch together with its delicate and elegant look, concepts visible in the smallest detail of the glass drops. Through several chromatic choices and design options, the Aqua Collection presents itself as an exquisite nature-inspired piece, perfect for any concept.

Finish shown here Metal FO | Glass 10

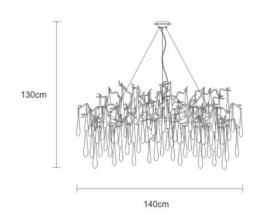
Designed and produced by hand in Portugal.

Serip reserves the right to make changes or improvements at any time it deems useful to guarantee the highest quality standards for its products.

Hand-finished, some variations may occur.

All the glass models are designed by Serip and exclusively handmade produced, establishing a unique and prestigious feature of the glass handwork art. For this reason, there is the possibility of variation in measures, weight, colour and shape represented.

TECHNICAL DRAWING



SERIP

MEASUREMENTS Height 80cm / 31in OAH Overall Heigth Min 130cm / 51in OAH Overall Heigth Max 350cm / 138in Weight 63kg / 139lb

<u>PACKAGE SIZE & WEIGHT</u>
(m)Package 1/2 1.60cm x 0.77cm x 1.60cm = 1.97CBM

(in)Package 1/2 0.63in x 0.30in x 0.63in =69.60US GAL

ELECTRIC FEATURE

Installation Ceilling IP degree IP 20

220-240V 50Hz-60Hz Max Power Consuption 600W Light Sources 15 x G9 Max 40W

Included Sources Light Sources 15 x G9 LED 2W Lumens 3450lm Kelvin 3000 CRI 80

Optional Sources Light Sources 15 x G9 LED 3W Lumens 4500lm Kelvin 3000 CRI 80

110-120V 50Hz-60hZ Max Power Consuption 600W Light Sources 15 x G9 Max 40W

CARE INSTRUCTIONS

Due to the nature of our exquisite hand applied finishes, wipe clean with a soft, dry cloth or static duster must be used to clean the fixture.

Always avoid the use of harsh chemicals or abrasive cleaners as they may cause damage to the fixture's finish.

Cleaning is limited to the outer surfaces, shades or glass. It is important to ensure that no moisture enters the terminal compartment or reaches any live parts.

As our products are subject to technical modifications, we cannot guarantee, that all information is always up to date. Please contact our technical department with any queries.

CERTIFICATIONS





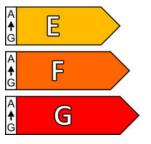







ENERGY RATING

This luminaire allows lights sources with energy efficiency class









Aqua Empire Medium

REFERENCE CT3258/8



DESCRIPTION

Inspired by Winter water drops. The Aqua Collection is an iconic set of the Serip family, both by its element of inspiration and by its inherent association with our identity, expressing a strong connection to our main inspiration source, nature. The bronze structure expands in entangled branches that lead to floating glass pieces, a characteristic that concedes an airy touch together with its delicate and elegant look, concepts visible in the smallest detail of the glass drops. Through several chromatic choices and design options, the Aqua Collection presents itself as an exquisite nature-inspired piece, perfect for any concept.

Finish shown here Metal FO | Glass 10

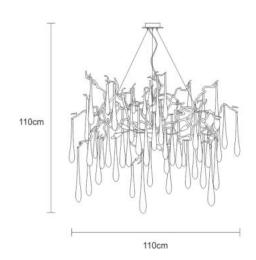
Designed and produced by hand in Portugal.

Serip reserves the right to make changes or improvements at any time it deems useful to guarantee the highest quality standards for its products.

Hand-finished, some variations may occur.

All the glass models are designed by Serip and exclusively handmade produced, establishing a unique and prestigious feature of the glass handwork art. For this reason, there is the possibility of variation in measures, weight, colour and shape represented.

TECHNICAL DRAWING



MEASUREMENTS Height 80cm / 31in OAH Overall Heigth Min 110cm / 43in OAH Overall Heigth Max 350cm / 138in Weight 23kg / 51lb

PACKAGE SIZE & WEIGHT
(m)Package 1/2 1.20cm x 0.77cm x 1.20cm =1.11CBM
(in)Package 1/2 0.47in x 0.30in x 0.47in =39.15US GAL

ELECTRIC FEATURE

Installation Ceilling IP degree IP 20

220-240V 50Hz-60Hz Max Power Consuption 320W Light Sources 8 x G9 Max 40W

Included Sources Light Sources 8 x G9 LED 2W Lumens 1840lm Kelvin 3000 CRI 80

Optional Sources Light Sources 8 x G9 LED 3W Lumens 2400lm Kelvin 3000 CRI 80

110-120V 50Hz-60hZ Max Power Consuption 320W Light Sources 8 x G9 Max 40W

CARE INSTRUCTIONS

Due to the nature of our exquisite hand applied finishes, wipe clean with a soft, dry cloth or static duster must be used to clean the fixture.

Always avoid the use of harsh chemicals or abrasive cleaners as they may cause damage to the fixture's finish.

Cleaning is limited to the outer surfaces, shades or glass. It is important to ensure that no moisture enters the terminal compartment or reaches any live parts.

As our products are subject to technical modifications, we cannot guarantee, that all information is always up to date. Please contact our technical department with any queries.

CERTIFICATIONS





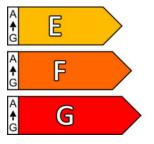







ENERGY RATING

This luminaire allows lights sources with energy efficiency class









Aqua Empire Small

REFERENCE CT3260/6



DESCRIPTION

Inspired by Winter water drops. The Aqua Collection is an iconic set of the Serip family, both by its element of inspiration and by its inherent association with our identity, expressing a strong connection to our main inspiration source, nature. The bronze structure expands in entangled branches that lead to floating glass pieces, a characteristic that concedes an airy touch together with its delicate and elegant look, concepts visible in the smallest detail of the glass drops. Through several chromatic choices and design options, the Aqua Collection presents itself as an exquisite nature-inspired piece, perfect for any concept.

Finish shown here Metal FP | Glass 04+10

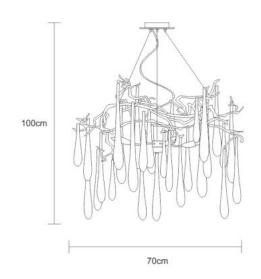
Designed and produced by hand in Portugal.

Serip reserves the right to make changes or improvements at any time it deems useful to guarantee the highest quality standards for its products.

Hand-finished, some variations may occur.

All the glass models are designed by Serip and exclusively handmade produced, establishing a unique and prestigious feature of the glass handwork art. For this reason, there is the possibility of variation in measures, weight, colour and shape represented.

TECHNICAL DRAWING



MEASUREMENTS Height 70cm / 28in OAH Overall Heigth Min 100cm / 39in OAH Overall Heigth Max 350cm / 138in Weight 13kg / 29lb

PACKAGE SIZE & WEIGHT

(m)Package 1/2 0.95cm x 0.77cm x 0.95cm
=0.69CBM
(in)Package 1/2 0.37in x 0.30in x 0.37in

(in)Package 1/2 0.37in x 0.30in x 0.37in =24.54US GAL

ELECTRIC FEATURE

Installation Ceilling IP degree IP 20

220-240V 50Hz-60Hz Max Power Consuption 240W Light Sources 6 x G9 Max 40W

Included Sources
Light Sources
6 x G9 LED 2W
Lumens 1380Im
Kelvin 3000
CRI 80

Optional Sources Light Sources 6 x G9 LED 3W Lumens 1800lm Kelvin 3000 CRI 80

110-120V 50Hz-60hZ Max Power Consuption 240W Light Sources 6 x G9 Max 40W

CARE INSTRUCTIONS

Due to the nature of our exquisite hand applied finishes, wipe clean with a soft, dry cloth or static duster must be used to clean the fixture.

Always avoid the use of harsh chemicals or abrasive cleaners as they may cause damage to the fixture's finish.

Cleaning is limited to the outer surfaces, shades or glass. It is important to ensure that no moisture enters the terminal compartment or reaches any live parts.

As our products are subject to technical modifications, we cannot guarantee, that all information is always up to date. Please contact our technical department with any queries.

CERTIFICATIONS













ENERGY RATING

This luminaire allows lights sources with energy efficiency class









Aqua Funnel Medium

REFERENCE CT3272/19



DESCRIPTION

Inspired by Winter water drops. The Aqua Collection is an iconic set of the Serip family, both by its element of inspiration and by its inherent association with our identity, expressing a strong connection to our main inspiration source, nature. The bronze structure expands in entangled branches that lead to floating glass pieces, a characteristic that concedes an airy touch together with its delicate and elegant look, concepts visible in the smallest detail of the glass drops. Through several chromatic choices and design options, the Aqua Collection presents itself as an exquisite nature-inspired piece, perfect for any concept.

Finish shown here Metal FP | Glass 10

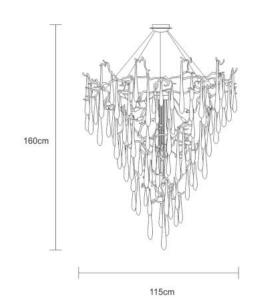
Designed and produced by hand in Portugal.

Serip reserves the right to make changes or improvements at any time it deems useful to guarantee the highest quality standards for its products.

Hand-finished, some variations may occur.

All the glass models are designed by Serip and exclusively handmade produced, establishing a unique and prestigious feature of the glass handwork art. For this reason, there is the possibility of variation in measures, weight, colour and shape represented.

TECHNICAL DRAWING



SERIP

MEASUREMENTS Height 125cm / 49in OAH Overall Heigth Min 160cm / 63in OAH Overall Heigth Max 400cm / 157in Weight 57kg / 126lb

PACKAGE SIZE & WEIGHT
(m)Package 1/2 1.20cm x 1.30cm x 1.20cm =1.87CBM
(in)Package 1/2 0.47in x 0.51in x 0.47in =66.10US GAL

ELECTRIC FEATURE

Installation Ceilling IP degree IP 20

220-240V 50Hz-60Hz Max Power Consuption 760W Light Sources 19 x G9 Max 40W

Included Sources Light Sources 19 x G9 LED 2W Lumens 4370lm Kelvin 3000 CRI 80

Optional Sources Light Sources 19 x G9 LED 3W Lumens 5700lm Kelvin 3000 CRI 80

110-120V 50Hz-60hZ Max Power Consuption 760W Light Sources 19 x G9 Max 40W

CARE INSTRUCTIONS

Due to the nature of our exquisite hand applied finishes, wipe clean with a soft, dry cloth or static duster must be used to clean the fixture.

Always avoid the use of harsh chemicals or abrasive cleaners as they may cause damage to the fixture's finish.

Cleaning is limited to the outer surfaces, shades or glass. It is important to ensure that no moisture enters the terminal compartment or reaches any live parts.

As our products are subject to technical modifications, we cannot guarantee, that all information is always up to date. Please contact our technical department with any queries.

CERTIFICATIONS





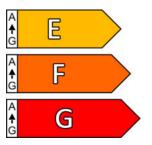







ENERGY RATING

This luminaire allows lights sources with energy efficiency class









Aqua Funnel Small

REFERENCE CT3259/8



DESCRIPTION

Inspired by Winter water drops. The Aqua Collection is an iconic set of the Serip family, both by its element of inspiration and by its inherent association with our identity, expressing a strong connection to our main inspiration source, nature. The bronze structure expands in entangled branches that lead to floating glass pieces, a characteristic that concedes an airy touch together with its delicate and elegant look, concepts visible in the smallest detail of the glass drops. Through several chromatic choices and design options, the Aqua Collection presents itself as an exquisite nature-inspired piece, perfect for any concept.

Finish shown here Metal FO/PB | Glass 10

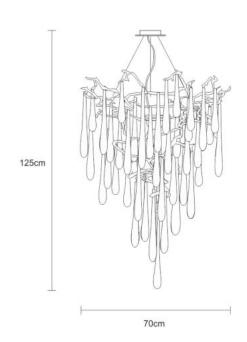
Designed and produced by hand in Portugal.

Serip reserves the right to make changes or improvements at any time it deems useful to guarantee the highest quality standards for its products.

Hand-finished, some variations may occur.

All the glass models are designed by Serip and exclusively handmade produced, establishing a unique and prestigious feature of the glass handwork art. For this reason, there is the possibility of variation in measures, weight, colour and shape represented.

TECHNICAL DRAWING



MEASUREMENTS Height 100cm / 39in OAH Overall Heigth Min 125cm / 49in OAH Overall Heigth Max 375cm / 148in Weight 16kg / 35lb

PACKAGE SIZE & WEIGHT
(m)Package 1/2 0.95cm x 0.90cm x 0.95cm
=0.81CBM
(in)Package 1/2 0.37in x 0.35in x 0.37in
=28.68US GAL

ELECTRIC FEATURE

Installation Ceilling IP degree IP 20

220-240V 50Hz-60Hz Max Power Consuption 320W Light Sources 8 x G9 Max 40W

Included Sources Light Sources 8 x G9 LED 2W Lumens 1840lm Kelvin 3000 CRI 80

Optional Sources Light Sources 8 x G9 LED 3W Lumens 2400lm Kelvin 3000 CRI 80

110-120V 50Hz-60hZ Max Power Consuption 320W Light Sources 8 x G9 Max 40W

CARE INSTRUCTIONS

Due to the nature of our exquisite hand applied finishes, wipe clean with a soft, dry cloth or static duster must be used to clean the fixture.

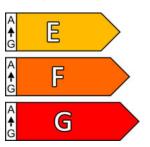
Always avoid the use of harsh chemicals or abrasive cleaners as they may cause damage to the fixture's finish.

Cleaning is limited to the outer surfaces, shades or glass. It is important to ensure that no moisture enters the terminal compartment or reaches any live parts.

As our products are subject to technical modifications, we cannot guarantee, that all information is always up to date. Please contact our technical department with any queries.

ENERGY RATING

This luminaire allows lights sources with energy efficiency class



CERTIFICATIONS


















Aqua Alva

REFERENCE PL356/1



DESCRIPTION

Inspired by Winter water drops. The Aqua Collection is an iconic set of the Serip family, both by its element of inspiration and by its inherent association with our identity, expressing a strong connection to our main inspiration source, nature. The bronze structure expands in entangled branches that lead to floating glass pieces, a characteristic that concedes an airy touch together with its delicate and elegant look, concepts visible in the smallest detail of the glass drops. Through several chromatic choices and design options, the Aqua Collection presents itself as an exquisite nature-inspired piece, perfect for any concept.

Finish shown here Metal FP | Glass 10+22

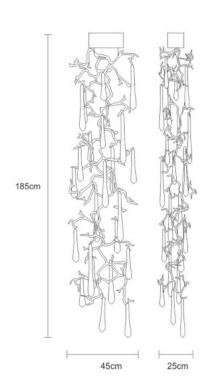
Designed and produced by hand in Portugal.

Serip reserves the right to make changes or improvements at any time it deems useful to guarantee the highest quality standards for its products.

Hand-finished, some variations may occur.

All the glass models are designed by Serip and exclusively handmade produced, establishing a unique and prestigious feature of the glass handwork art. For this reason, there is the possibility of variation in measures, weight, colour and shape represented.

TECHNICAL DRAWING



MEASUREMENTS

FIXTURE SIZE & WEIGHT
Width 25cm / 10in
Height 175cm / 69in
Lenght 45cm / 18in
OAH Overall Heigth Min 185cm / 73in

OAH Overall Heigth Max 565cm / 222in

Weight 12kg / 26lb

PACKAGE SIZE & WEIGHT
(m)Package 1/2 0.80cm x 0.60cm x 1.65cm =0.79CBM

(in)Package 1/2 0.31in x 0.24in x 0.65in =27.97US GAL

ELECTRIC FEATURE

Installation Ceilling IP degree IP 20

220-240V 50Hz-60Hz Max Power Consuption 50W Light Sources 1 x GU10 Max 50W

Included Sources
Light Sources
1 x GU10 LED 6W
Lumens 230Im
Kelvin 3000
CRI 90

110-120V 50Hz-60hZ Max Power Consuption 50W Light Sources 1 x GU10 Max 50W

CARE INSTRUCTIONS

Due to the nature of our exquisite hand applied finishes, wipe clean with a soft, dry cloth or static duster must be used to clean the fixture.

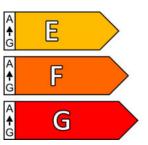
Always avoid the use of harsh chemicals or abrasive cleaners as they may cause damage to the fixture's finish.

Cleaning is limited to the outer surfaces, shades or glass. It is important to ensure that no moisture enters the terminal compartment or reaches any live parts.

As our products are subject to technical modifications, we cannot guarantee, that all information is always up to date. Please contact our technical department with any queries.

ENERGY RATING

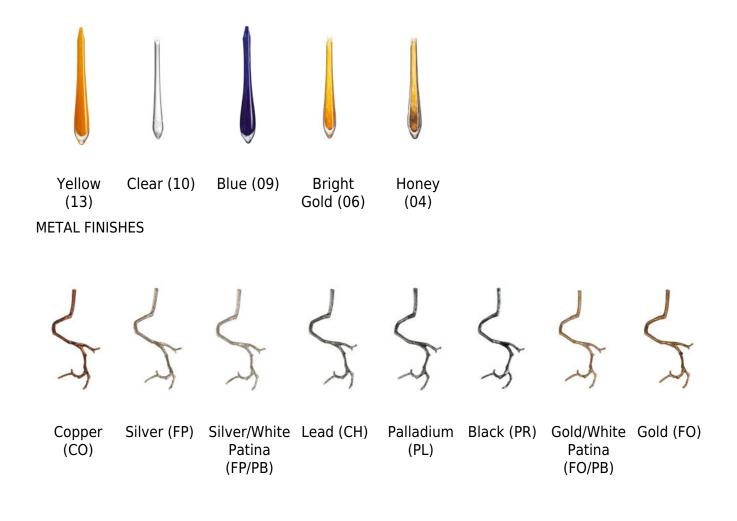
This luminaire allows lights sources with energy efficiency class



CERTIFICATIONS









Talha (TA)

Note The canopy has only the base finish colour. The metal finish is without patina or texture of another tone. Except for Talha and Black finishes.

Aqua Parable Medium

REFERENCE CT3350/22



DESCRIPTION

Inspired by Winter water drops. The Aqua Collection is an iconic set of the Serip family, both by its element of inspiration and by its inherent association with our identity, expressing a strong connection to our main inspiration source, nature. The bronze structure expands in entangled branches that lead to floating glass pieces, a characteristic that concedes an airy touch together with its delicate and elegant look, concepts visible in the smallest detail of the glass drops. Through several chromatic choices and design options, the Aqua Collection presents itself as an exquisite nature-inspired piece, perfect for any concept.

Finish shown here Metal FP | Glass 10

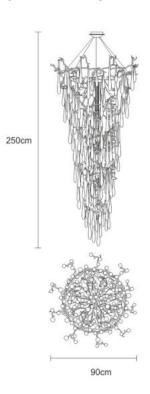
Designed and produced by hand in Portugal.

Serip reserves the right to make changes or improvements at any time it deems useful to guarantee the highest quality standards for its products.

Hand-finished, some variations may occur.

All the glass models are designed by Serip and exclusively handmade produced, establishing a unique and prestigious feature of the glass handwork art. For this reason, there is the possibility of variation in measures, weight, colour and shape represented.

TECHNICAL DRAWING



MEASUREMENTS Height 220cm / 87in OAH Overall Heigth Min 280cm / 110in OAH Overall Heigth Max 495cm / 195in Weight 70kg / 154lb

PACKAGE SIZE & WEIGHT
(m)Package 1/2 1.10cm x 2.24cm x 1.10cm = 2.71CBM
(in)Package 1/2 0.43in x 0.88in x 0.43in = 95.70US GAL

ELECTRIC FEATURE

Installation Ceilling IP degree IP 20

220-240V 50Hz-60Hz Max Power Consuption 880W Light Sources 22 x G9 Max 40W

Included Sources Light Sources 22 x G9 LED 2W Lumens 5060lm Kelvin 3000 CRI 80

Optional Sources Light Sources 22 x G9 LED 3W Lumens 6600lm Kelvin 3000 CRI 80

110-120V 50Hz-60hZ Max Power Consuption 880W Light Sources 22 x G9 Max 40W

CARE INSTRUCTIONS

Due to the nature of our exquisite hand applied finishes, wipe clean with a soft, dry cloth or static duster must be used to clean the fixture.

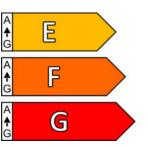
Always avoid the use of harsh chemicals or abrasive cleaners as they may cause damage to the fixture's finish.

Cleaning is limited to the outer surfaces, shades or glass. It is important to ensure that no moisture enters the terminal compartment or reaches any live parts.

As our products are subject to technical modifications, we cannot guarantee, that all information is always up to date. Please contact our technical department with any queries.

ENERGY RATING

This luminaire allows lights sources with energy efficiency class



CERTIFICATIONS


















Aqua Trellis Medium

REFERENCE CT3302/5



DESCRIPTION

Inspired by Winter water drops. The Aqua Collection is an iconic set of the Serip family, both by its element of inspiration and by its inherent association with our identity, expressing a strong connection to our main inspiration source, nature. The bronze structure expands in entangled branches that lead to floating glass pieces, a characteristic that concedes an airy touch together with its delicate and elegant look, concepts visible in the smallest detail of the glass drops. Through several chromatic choices and design options, the Aqua Collection presents itself as an exquisite nature-inspired piece, perfect for any concept.

Finish shown here Metal FP | Glass 10+17

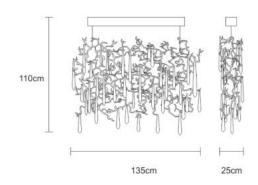
Designed and produced by hand in Portugal.

Serip reserves the right to make changes or improvements at any time it deems useful to guarantee the highest quality standards for its products.

Hand-finished, some variations may occur.

All the glass models are designed by Serip and exclusively handmade produced, establishing a unique and prestigious feature of the glass handwork art. For this reason, there is the possibility of variation in measures, weight, colour and shape represented.

TECHNICAL DRAWING



MEASUREMENTS

FIXTURE SIZE & WEIGHT Width 135cm / 53in Height 100cm / 39in Depth 25cm / 10in

OAH Overall Heigth Min 125cm / 49in OAH Overall Heigth Max 395cm / 156in

Weight 27kg / 60lb

PACKAGE SIZE & WEIGHT

(m)Package 1/2 1.20cm x 0.60cm x 1.50cm = 1.08CBM

(in)Package 1/2 0.47in x 0.24in x 0.59in = 38.13US GAL

ELECTRIC FEATURE

Installation Ceilling IP degree IP 20

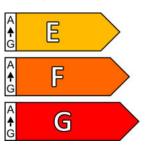
220-240V 50Hz-60Hz Max Power Consuption 250W Light Sources 5 x GU10 Max 50W

Included Sources
Light Sources
5 x GU10 LED 6W
Lumens 1150Im
Kelvin 3000
CRI 90

110-120V 50Hz-60hZ Max Power Consuption 250W Light Sources 5 x GU10 Max 50W

ENERGY RATING

This luminaire allows lights sources with energy efficiency class



CERTIFICATIONS









CARE INSTRUCTIONS


Due to the nature of our exquisite hand applied finishes, wipe clean with a soft, dry cloth or static duster must be used to clean the fixture.

Always avoid the use of harsh chemicals or abrasive cleaners as they may cause damage to the fixture's finish.

Cleaning is limited to the outer surfaces, shades or glass. It is important to ensure that no moisture enters the terminal compartment or reaches any live parts.

As our products are subject to technical modifications, we cannot guarantee, that all information is always up to date. Please contact our technical department with any queries.







Note The canopy has only the base finish colour. The metal finish is without patina or texture of another tone. Except for Talha and Black finishes.

Aqua Trellis Small

REFERENCE CT3294/5



DESCRIPTION

Inspired by Winter water drops. The Aqua Collection is an iconic set of the Serip family, both by its element of inspiration and by its inherent association with our identity, expressing a strong connection to our main inspiration source, nature. The bronze structure expands in entangled branches that lead to floating glass pieces, a characteristic that concedes an airy touch together with its delicate and elegant look, concepts visible in the smallest detail of the glass drops. Through several chromatic choices and design options, the Aqua Collection presents itself as an exquisite nature-inspired piece, perfect for any concept.

Finish shown here Metal CO | Glass 21+43

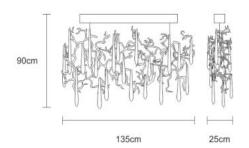
Designed and produced by hand in Portugal.

Serip reserves the right to make changes or improvements at any time it deems useful to guarantee the highest quality standards for its products.

Hand-finished, some variations may occur.

All the glass models are designed by Serip and exclusively handmade produced, establishing a unique and prestigious feature of the glass handwork art. For this reason, there is the possibility of variation in measures, weight, colour and shape represented.

TECHNICAL DRAWING



MEASUREMENTS

FIXTURE SIZE & WEIGHT Width 135cm / 53in Height 80cm / 31in **Depth** 25cm / 10in

OAH Overall Heigth Min 90cm / 35in OAH Overall Heigth Max 380cm / 150in

Weight 17kg / 37lb

PACKAGE SIZE & WEIGHT

(m)Package 1/2 1.20cm x 0.60cm x 1.50cm =1.08CBM

(in)Package 1/2 0.47in x 0.24in x 0.59in

=38.13US GAL

ELECTRIC FEATURE

Installation Ceilling IP degree IP 20

220-240V 50Hz-60Hz Max Power Consuption 250W **Light Sources**

5 x GU10 Max 50W

Included Sources Light Sources 5 x GU10 LED 6W Lumens 1150lm Kelvin 3000 **CRI** 90

110-120V 50Hz-60hZ Max Power Consuption 250W **Light Sources** 5 x GU10 Max 50W

CARE INSTRUCTIONS

Due to the nature of our exquisite hand applied finishes, wipe clean with a soft, dry cloth or static duster must be used to clean the fixture.

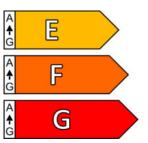
Always avoid the use of harsh chemicals or abrasive cleaners as they may cause damage to the fixture's finish.

Cleaning is limited to the outer surfaces, shades or glass. It is important to ensure that no moisture enters the terminal compartment or reaches any live parts.

As our products are subject to technical modifications, we cannot guarantee, that all information is always up to date. Please contact our technical department with any queries.

ENERGY RATING

This luminaire allows lights sources with energy efficiency class



CERTIFICATIONS

















Note The canopy has only the base finish colour. The metal finish is without patina or texture of another tone. Except for Talha and Black finishes.

SERIP

Aqua Curtain Extra Large

REFERENCE CT3335/30



DESCRIPTION

Inspired by Winter water drops. The Aqua Collection is an iconic set of the Serip family, both by its element of inspiration and by its inherent association with our identity, expressing a strong connection to our main inspiration source, nature. The bronze structure expands in entangled branches that lead to floating glass pieces, a characteristic that concedes an airy touch together with its delicate and elegant look, concepts visible in the smallest detail of the glass drops. Through several chromatic choices and design options, the Aqua Collection presents itself as an exquisite nature-inspired piece, perfect for any concept.

Finish shown here Metal CH | Glass 10


Designed and produced by hand in Portugal.

Serip reserves the right to make changes or improvements at any time it deems useful to guarantee the highest quality standards for its products.

Hand-finished, some variations may occur.

All the glass models are designed by Serip and exclusively handmade produced, establishing a unique and prestigious feature of the glass handwork art. For this reason, there is the possibility of variation in measures, weight, colour and shape represented.

TECHNICAL DRAWING



MEASUREMENTS

FIXTURE SIZE & WEIGHT Width 585cm / 230in Height 210cm / 83in **Depth** 25cm / 10in

OAH Overall Heigth Min 220cm / 87in OAH Overall Heigth Max 500cm / 197in

Weight 210kg / 463lb

PACKAGE SIZE & WEIGHT

(m)Package 1/2 2.30cm x 0.90cm x 2.20cm =4.55CBM

(in)Package 1/2 0.91in x 0.35in x 0.87in =160.80US GAL

(m)Package 2/2 2.30cm x 0.60cm x 2.20cm =2.20CBM

(in)Package 2/2 0.91in x 0.24in x 0.87in =107.20US GAL

CERTIFICATIONS









ELECTRIC FEATURE

Installation Ceilling IP degree IP 20

220-240V 50Hz-60Hz Max Power Consuption 1500W **Light Sources** 30 x GU10 Max 50W

Included Sources Light Sources 30 x GU10 LED 6W Lumens 6900lm Kelvin 3000 **CRI** 90

110-120V 50Hz-60hZ Max Power Consuption 1500W **Light Sources** 30 x GU10 Max 50W

CARE INSTRUCTIONS

Due to the nature of our exquisite hand applied finishes, wipe clean with a soft, dry cloth or static duster must be used to clean the fixture.

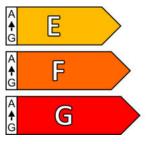
Always avoid the use of harsh chemicals or abrasive cleaners as they may cause damage to the fixture's finish.

Cleaning is limited to the outer surfaces, shades or glass. It is important to ensure that no moisture enters the terminal compartment or reaches any live parts.


As our products are subject to technical modifications, we cannot guarantee, that all information is always up to date. Please contact our technical department with any queries.

ENERGY RATING

This luminaire allows lights sources with energy efficiency class









Note The canopy has only the base finish colour. The metal finish is without patina or texture of another tone. Except for Talha and Black finishes.

Aqua Curtain Small

REFERENCE CT3291/5



DESCRIPTION

Inspired by Winter water drops. The Aqua Collection is an iconic set of the Serip family, both by its element of inspiration and by its inherent association with our identity, expressing a strong connection to our main inspiration source, nature. The bronze structure expands in entangled branches that lead to floating glass pieces, a characteristic that concedes an airy touch together with its delicate and elegant look, concepts visible in the smallest detail of the glass drops. Through several chromatic choices and design options, the Aqua Collection presents itself as an exquisite nature-inspired piece, perfect for any concept.

Finish shown here Metal FO/PB | Glass 10

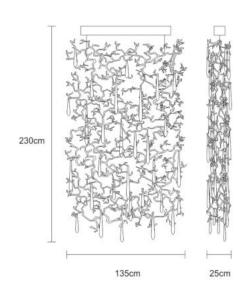
Designed and produced by hand in Portugal.

Serip reserves the right to make changes or improvements at any time it deems useful to guarantee the highest quality standards for its products.

Hand-finished, some variations may occur.

All the glass models are designed by Serip and exclusively handmade produced, establishing a unique and prestigious feature of the glass handwork art. For this reason, there is the possibility of variation in measures, weight, colour and shape represented.

TECHNICAL DRAWING



MEASUREMENTS

FIXTURE SIZE & WEIGHT
Width 135cm / 53in
Height 210cm / 83in
Depth 25cm / 10in

OAH Overall Heigth Min 230cm / 91in OAH Overall Heigth Max 500cm / 197in

Weight 30kg / 66lb

PACKAGE SIZE & WEIGHT

(m)Package 1/2 1.45cm x 0.60cm x 2.20cm = 1.91CBM

(in)Package 1/2 0.57in x 0.24in x 0.87in =67.58US GAL

ELECTRIC FEATURE

Installation Ceilling IP degree IP 20

220-240V 50Hz-60Hz Max Power Consuption 250W Light Sources 5 x GU10 Max 50W

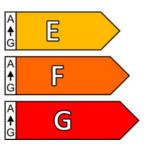
Included Sources
Light Sources
5 x GU10 LED 6W

Lumens 1150lm Kelvin 3000 CRI 90

110-120V 50Hz-60hZ Max Power Consuption 250W Light Sources 5 x GU10 Max 50W

ENERGY RATING

This luminaire allows lights sources with energy efficiency class



CERTIFICATIONS









CARE INSTRUCTIONS


Due to the nature of our exquisite hand applied finishes, wipe clean with a soft, dry cloth or static duster must be used to clean the fixture.

Always avoid the use of harsh chemicals or abrasive cleaners as they may cause damage to the fixture's finish.

Cleaning is limited to the outer surfaces, shades or glass. It is important to ensure that no moisture enters the terminal compartment or reaches any live parts.

As our products are subject to technical modifications, we cannot guarantee, that all information is always up to date. Please contact our technical department with any queries.








Note The canopy has only the base finish colour. The metal finish is without patina or texture of another tone. Except for Talha and Black finishes.

Aqua Curtain Extra Small

REFERENCE CT3321/4



DESCRIPTION

Inspired by Winter water drops. The Aqua Collection is an iconic set of the Serip family, both by its element of inspiration and by its inherent association with our identity, expressing a strong connection to our main inspiration source, nature. The bronze structure expands in entangled branches that lead to floating glass pieces, a characteristic that concedes an airy touch together with its delicate and elegant look, concepts visible in the smallest detail of the glass drops. Through several chromatic choices and design options, the Aqua Collection presents itself as an exquisite nature-inspired piece, perfect for any concept.

Finish shown here Metal FP | Glass 10

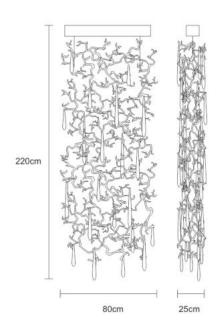
Designed and produced by hand in Portugal.

Serip reserves the right to make changes or improvements at any time it deems useful to guarantee the highest quality standards for its products.

Hand-finished, some variations may occur.

All the glass models are designed by Serip and exclusively handmade produced, establishing a unique and prestigious feature of the glass handwork art. For this reason, there is the possibility of variation in measures, weight, colour and shape represented.

TECHNICAL DRAWING



MEASUREMENTS

FIXTURE SIZE & WEIGHT Width 80cm / 31in Height 210cm / 83in **Depth** 25cm / 10in OAH Overall Heigth Min 220cm / 87in OAH Overall Heigth Max 500cm / 197in

PACKAGE SIZE & WEIGHT (m)Package 1/2 1.00cm x 0.60cm x 2.25cm =1.35CBM

(in)Package 1/2 0.39in x 0.24in x 0.89in =47.67US GAL

Weight 27kg / 60lb

ELECTRIC FEATURE

Installation Ceilling IP degree IP 20

220-240V 50Hz-60Hz Max Power Consuption 200W **Light Sources** 4 x GU10 Max 50W

Included Sources Light Sources 4 x GU10 LED 6W Lumens 920lm Kelvin 3000 **CRI** 90

110-120V 50Hz-60hZ Max Power Consuption 200W **Light Sources** 4 x GU10 Max 50W

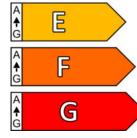
CARE INSTRUCTIONS

Due to the nature of our exquisite hand applied finishes, wipe clean with a soft, dry cloth or static duster must be used to clean the fixture.

Always avoid the use of harsh chemicals or abrasive cleaners as they may cause damage to the fixture's finish.

Cleaning is limited to the outer surfaces, shades or glass. It is important to ensure that no moisture enters the terminal compartment or reaches any live parts.

As our products are subject to technical modifications, we cannot guarantee, that all information is always up to date. Please contact our technical department with any queries.



This luminaire allows lights sources with energy

ENERGY RATING

efficiency class

CERTIFICATIONS
















Note The canopy has only the base finish colour. The metal finish is without patina or texture of another tone. Except for Talha and Black finishes.

Aqua Brise

REFERENCE AP1418/2



DESCRIPTION

Inspired by Winter water drops. The Aqua Collection is an iconic set of the Serip family, both by its element of inspiration and by its inherent association with our identity, expressing a strong connection to our main inspiration source, nature. The bronze structure expands in entangled branches that lead to floating glass pieces, a characteristic that concedes an airy touch together with its delicate and elegant look, concepts visible in the smallest detail of the glass drops. Through several chromatic choices and design options, the Aqua Collection presents itself as an exquisite nature-inspired piece, perfect for any concept.

Finish shown here Metal FP | Glass 10

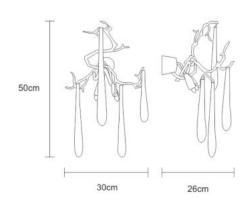
Designed and produced by hand in Portugal.

Serip reserves the right to make changes or improvements at any time it deems useful to guarantee the highest quality standards for its products.

Hand-finished, some variations may occur.

All the glass models are designed by Serip and exclusively handmade produced, establishing a unique and prestigious feature of the glass handwork art. For this reason, there is the possibility of variation in measures, weight, colour and shape represented.

TECHNICAL DRAWING



MEASUREMENTS

FIXTURE SIZE & WEIGHT Width 35cm / 14in Height 50cm / 20in Depth 26cm / 10in Weight 2kg / 4lb

PACKAGE SIZE & WEIGHT
(m)Package 1/2 0.64cm x 0.46cm x 0.64cm
=0.19CBM
(in)Package 1/2 0.25in x 0.18in x 0.25in
=6.65US GAL

ELECTRIC FEATURE

Installation Wall IP degree IP 20

220-240V 50Hz-60Hz Max Power Consuption 80W Light Sources 2 x G9 Max 40W

Included Sources Light Sources 2 x G9 LED 2W Lumens 460lm Kelvin 3000 CRI 80

Optional Sources Light Sources 2 x G9 LED 3W Lumens 600lm Kelvin 3000 CRI 80

110-120V 50Hz-60hZ Max Power Consuption 80W Light Sources 2 x G9 Max 40W

CARE INSTRUCTIONS

Due to the nature of our exquisite hand applied finishes, wipe clean with a soft, dry cloth or static duster must be used to clean the fixture.

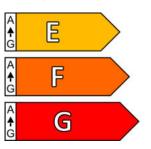
Always avoid the use of harsh chemicals or abrasive cleaners as they may cause damage to the fixture's finish.

Cleaning is limited to the outer surfaces, shades or glass. It is important to ensure that no moisture enters the terminal compartment or reaches any live parts.

As our products are subject to technical modifications, we cannot guarantee, that all information is always up to date. Please contact our technical department with any queries.

ENERGY RATING

This luminaire allows lights sources with energy efficiency class



CERTIFICATIONS
















Aqua Morganianum Vertical

REFERENCE AP1426/5



DESCRIPTION

Inspired by Winter water drops. The Aqua Collection is an iconic set of the Serip family, both by its element of inspiration and by its inherent association with our identity, expressing a strong connection to our main inspiration source, nature. The bronze structure expands in entangled branches that lead to floating glass pieces, a characteristic that concedes an airy touch together with its delicate and elegant look, concepts visible in the smallest detail of the glass drops. Through several chromatic choices and design options, the Aqua Collection presents itself as an exquisite nature-inspired piece, perfect for any concept.

Finish shown here Metal FP | Glass 10

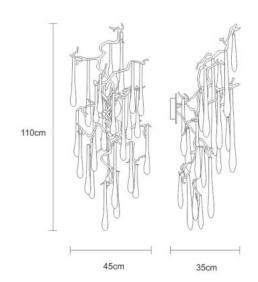
Designed and produced by hand in Portugal.

Serip reserves the right to make changes or improvements at any time it deems useful to guarantee the highest quality standards for its products.

Hand-finished, some variations may occur.

All the glass models are designed by Serip and exclusively handmade produced, establishing a unique and prestigious feature of the glass handwork art. For this reason, there is the possibility of variation in measures, weight, colour and shape represented.

TECHNICAL DRAWING



MEASUREMENTS

FIXTURE SIZE & WEIGHT Width 45cm / 18in Height 120cm / 47in Depth 45cm / 18in Weight 11kg / 24lb

PACKAGE SIZE & WEIGHT
(m)Package 1/2 0.95cm x 0.50cm x 0.95cm
=0.45CBM
(in)Package 1/2 0.37in x 0.20in x 0.37in
=15.93US GAL

ELECTRIC FEATURE

Installation Wall IP degree IP 20

220-240V 50Hz-60Hz Max Power Consuption 200W Light Sources 5 x G9 Max 40W

Included Sources Light Sources 5 x G9 LED 2W Lumens 1150lm Kelvin 3000 CRI 80

Optional Sources Light Sources 5 x G9 LED 3W Lumens 1500lm Kelvin 3000 CRI 80

110-120V 50Hz-60hZ Max Power Consuption 200W Light Sources 5 x G9 Max 40W

CARE INSTRUCTIONS

Due to the nature of our exquisite hand applied finishes, wipe clean with a soft, dry cloth or static duster must be used to clean the fixture.

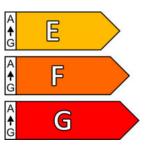
Always avoid the use of harsh chemicals or abrasive cleaners as they may cause damage to the fixture's finish.

Cleaning is limited to the outer surfaces, shades or glass. It is important to ensure that no moisture enters the terminal compartment or reaches any live parts.

As our products are subject to technical modifications, we cannot guarantee, that all information is always up to date. Please contact our technical department with any queries.

ENERGY RATING

This luminaire allows lights sources with energy efficiency class



CERTIFICATIONS
















Aqua Babylonica

REFERENCE PA630/4



DESCRIPTION

Inspired by Winter water drops. The Aqua Collection is an iconic set of the Serip family, both by its element of inspiration and by its inherent association with our identity, expressing a strong connection to our main inspiration source, nature. The bronze structure expands in entangled branches that lead to floating glass pieces, a characteristic that concedes an airy touch together with its delicate and elegant look, concepts visible in the smallest detail of the glass drops. Through several chromatic choices and design options, the Aqua Collection presents itself as an exquisite nature-inspired piece, perfect for any concept.

Finish shown here Metal FO | Glass 10+47

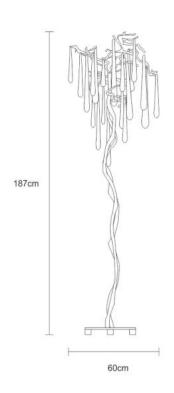
Designed and produced by hand in Portugal.

Serip reserves the right to make changes or improvements at any time it deems useful to guarantee the highest quality standards for its products.

Hand-finished, some variations may occur.

All the glass models are designed by Serip and exclusively handmade produced, establishing a unique and prestigious feature of the glass handwork art. For this reason, there is the possibility of variation in measures, weight, colour and shape represented.

TECHNICAL DRAWING



SERIP

MEASUREMENTS Height 187cm / 74in Weight 22kg / 49lb

PACKAGE SIZE & WEIGHT
(m)Package 1/2 0.85cm x 1.00cm x 2.03cm =1.73CBM

(in)Package 1/2 0.33in x 0.39in x 0.80in =60.93US GAL

ELECTRIC FEATURE

Installation Floor lamp IP degree IP 20

220-240V 50Hz-60Hz Max Power Consuption 160W Light Sources 4 x G9 Max 40W

Included Sources Light Sources 4 x G9 LED 3,5W Lumens 1400lm Kelvin 2700 CRI 80

110-120V 50Hz-60hZ Max Power Consuption 160W Light Sources 4 x G9 Max 40W

CARE INSTRUCTIONS

Due to the nature of our exquisite hand applied finishes, wipe clean with a soft, dry cloth or static duster must be used to clean the fixture.


Always avoid the use of harsh chemicals or abrasive cleaners as they may cause damage to the fixture's finish.

Cleaning is limited to the outer surfaces, shades or glass. It is important to ensure that no moisture enters the terminal compartment or reaches any live parts.

As our products are subject to technical modifications, we cannot guarantee, that all information is always up to date. Please contact our technical department with any queries.

ENERGY RATING

This luminaire allows lights sources with energy efficiency class



CERTIFICATIONS
















Aqua Morganianum Horizontal

REFERENCE AP1423/6



DESCRIPTION

Inspired by Winter water drops. The Aqua Collection is an iconic set of the Serip family, both by its element of inspiration and by its inherent association with our identity, expressing a strong connection to our main inspiration source, nature. The bronze structure expands in entangled branches that lead to floating glass pieces, a characteristic that concedes an airy touch together with its delicate and elegant look, concepts visible in the smallest detail of the glass drops. Through several chromatic choices and design options, the Aqua Collection presents itself as an exquisite nature-inspired piece, perfect for any concept.

Finish shown here Metal PR | Glass 44

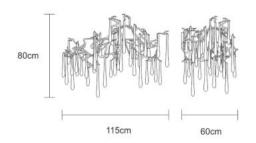
Designed and produced by hand in Portugal.

Serip reserves the right to make changes or improvements at any time it deems useful to guarantee the highest quality standards for its products.

Hand-finished, some variations may occur.

All the glass models are designed by Serip and exclusively handmade produced, establishing a unique and prestigious feature of the glass handwork art. For this reason, there is the possibility of variation in measures, weight, colour and shape represented.

TECHNICAL DRAWING



MEASUREMENTS

=27.78US GAL

FIXTURE SIZE & WEIGHT Width 115cm / 45in Height 80cm / 31in Depth 60cm / 24in Weight 16kg / 35lb

PACKAGE SIZE & WEIGHT (m)Package 1/2 0.94cm x 0.90cm x 0.93cm =0.79CBM (in)Package 1/2 0.37in x 0.35in x 0.37in

ELECTRIC FEATURE

Installation Wall IP degree IP 20

220-240V 50Hz-60Hz Max Power Consuption 240W **Light Sources** 6 x G9 Max 40W

Included Sources Light Sources 6 x G9 LED 2W

Light Sources 6 x G9 LED 3W Lumens 1800lm Kelvin 3000 **CRI** 80

110-120V 50Hz-60hZ Max Power Consuption 240W **Light Sources** 6 x G9 Max 40W



CERTIFICATIONS







CARE INSTRUCTIONS

Due to the nature of our exquisite hand applied finishes, wipe clean with a soft, dry cloth or static duster must be used to clean the fixture.

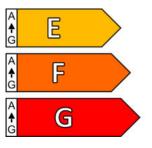
Always avoid the use of harsh chemicals or abrasive cleaners as they may cause damage to the fixture's finish.

Cleaning is limited to the outer surfaces, shades or glass. It is important to ensure that no moisture enters the terminal compartment or reaches any live parts.


As our products are subject to technical modifications, we cannot guarantee, that all information is always up to date. Please contact our <u>technical department</u> with any queries.

ENERGY RATING

This luminaire allows lights sources with energy efficiency class









Aqua Willow

REFERENCE 6026



DESCRIPTION

Inspired by Winter water drops. The Aqua Collection is an iconic set of the Serip family, both by its element of inspiration and by its inherent association with our identity, expressing a strong connection to our main inspiration source, nature. The bronze structure expands in entangled branches that lead to floating glass pieces, a characteristic that concedes an airy touch together with its delicate and elegant look, concepts visible in the smallest detail of the glass drops. Through several chromatic choices and design options, the Aqua Collection presents itself as an exquisite nature-inspired piece, perfect for any concept.

Finish shown here Metal FP | Glass 10+27

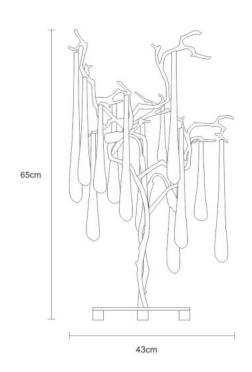
Designed and produced by hand in Portugal.

Serip reserves the right to make changes or improvements at any time it deems useful to guarantee the highest quality standards for its products.

Hand-finished, some variations may occur.

All the glass models are designed by Serip and exclusively handmade produced, establishing a unique and prestigious feature of the glass handwork art. For this reason, there is the possibility of variation in measures, weight, colour and shape represented.

TECHNICAL DRAWING



SERIP

MEASUREMENTS Height 70cm / 28in Weight 7kg / 15lb

PACKAGE SIZE & WEIGHT

(m)Package 1/2 0.64cm x 0.86cm x 0.64cm = 0.35CBM

(in)Package 1/2 0.25in x 0.34in x 0.25in =12.44US GAL

ELECTRIC FEATURE

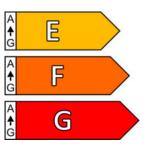
Installation Table Lamp IP degree IP 20

220-240V 50Hz-60Hz Max Power Consuption 80W Light Sources 2 x G9 Max 40W

Included Sources
Light Sources
2 x G9 LED 2W
Lumens 460lm
Kelvin 3000
CRI 80

110-120V 50Hz-60hZ Max Power Consuption 80W Light Sources 2 x G9 Max 40W ENERGY RATING

This luminaire allows lights sources with energy efficiency class



CERTIFICATIONS









CARE INSTRUCTIONS

Due to the nature of our exquisite hand applied finishes, wipe clean with a soft, dry cloth or static duster must be used to clean the fixture.

Always avoid the use of harsh chemicals or abrasive cleaners as they may cause damage to the fixture's finish.

Cleaning is limited to the outer surfaces, shades or glass. It is important to ensure that no moisture enters the terminal compartment or reaches any live parts.

As our products are subject to technical modifications, we cannot guarantee, that all information is always up to date. Please contact our <u>technical department</u> with any queries.



