

WED 325 WCS PWash & 8kg W1 front-loader washing machine: with QuickPowerWash from 0 to clean in less than 1 hour.



- Cleaning cannot be faster QuickPowerWash
- Gentle laundry care thanks to the Miele honeycomb drum
- Ironing made simple thanks to preironing with steam
- Perfect supplement for specific applications CapDosing
- Economical, powerful and no wear and tear the ProfiEco Motor



EAN: 4002516249382 / Material number: 11358790 / Old Material Number: 11ED3251GB

Construction type	
Suitable for stacking	•
Side-by-side	•
Slot-in	•
Can be built-under	•
Door hinge	right
Model	
Product brand	W1 Chrome Edition
Front-loader	•
Spinning	
Max. spin speed	1400
Rinse hold	•
Without spin function	•
Design	
Appliance colour	Lotus white
Control panel colour	Lotus white
Door design	Graphite grey PearlFinish
Rotary selector colour	Lotus White
Control panel version	Straight
Control type	Rotary selector
Display	DirectSensor white,
ыорау	7 segment
Cleaning performance	, edginent
Innovative PowerWash technology	•
CapDosing portioned dispensing	•
Gentle laundry care	
Honeycomb drum	•
Load in kg	8.0
User convenience	0.0
Delay start up to 24 hours	•
Time left display	•
AutoClean detergent drawer	•
AddLoad	•
Efficiency and sustainability	•
Energy efficiency class (A–G)	A
Weighted energy consumption per 100 operating cycles for	47
the wash cycle in kWh	47
Weighted water consumption per cycle in I	47
Spin efficiency class	В
Acoustic airborne noise emission class (spin cycle)	A
Sound emissions during spin cycle in dB(A) re 1 pW	70
Duration of the "ECO 40–60" programme at nominal	219
capacity	
Power rating in off mode in W	0.30
Low temperature wash "Cold" and "20 °C"	•
Automatic load control	•
Foam sensing	•
ProfiEco motor	•
Wash programmes	
QuickPowerWash	•



WED 325 WCS PWash & 8kg W1 front-loader washing machine: with QuickPowerWash from 0 to clean in less than 1 hour.



Minimum iron Delicates Shirts Woollens (hand-washable) Express 20 Proofing Cottons Arrow Separate rinse/Starch Drain / Spin ECO 40-60 Extras Short Pre-wash Water plus Additional rinse cycle Pre-ironing Quality Suds container Stainless Steel Counterweights made of cast iron • Safety PIN-Code Optical interface • Technical data Dimensions in mm (width) 596 Dimensions in mm (height) 850 Dimensions in mm (depth) 636 Appliance depth in mm with opened door 1054

600

91

13

50 2

2.10-2.40

220-240

Appliance depth excluding door (for building-under) in mm

Weight in kg

Voltage in V

Fuse rating in A

Frequency in Hz

Total rated load in kW

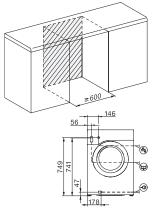
Length of supply lead in m

EAN: 4002516249382 / Material number: 11358790 / Old Material Number: 11ED3251GB

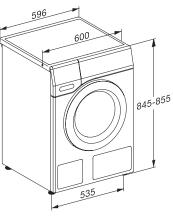
Míele

WED 325 WCS PWash & 8kg W1 front-loader washing machine:

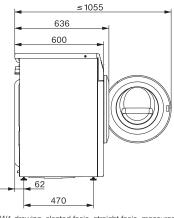
with QuickPowerWash from 0 to clean in less than 1 hour.



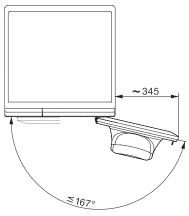
W1 installation drawing, slanted facia, straight facia, measures in mm



W1 drawing, slanted facia, straight facia, measures in mm



W1 drawing, slanted facia, straight facia, measures in mm



W1 drawing, slanted facia, straight facia, measures in $\ensuremath{\mathsf{mm}}$