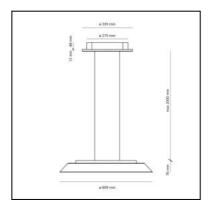
Febe Suspension 2700K - Dove grey

Ernesto Gismondi



IP20 **(€** Dimmerable: **+0**-



LUMINAIRE

- Watt: **30W**

- Voltage: 220-240V

- Delivered lumens output: 2182Im

- CCT: **2700K**- Efficiency: **85%**

- Efficacy: 72.73lm/W

- CRI: 90

- Dimmable Typology: **Push**

DESCRIPTION

In Febe, everything is reduced to a minimum and built around the optical engine that, with maximum yield in minimum thickness, ensures excellent performance to illuminate an entire room. Febe has an elementary shape, yet a rich performance, it focuses on light emission and its formal simplicity makes it almost invisible in space. A uniform light disk protrudes from the surface of the ceiling/wall, the colour frame moves back inwardly and can only be seen from the side. Designed for home environments, its essential shape makes it fit for all spaces.

PRODUCT CODE: 0242W20A

FEATURES

- Article Code: 0242W20A

- Colour: Dove grey

- Installation: Suspension

- Material: Methacrylare, polycarbonate

Series: Design CollectionEnvironment: Indoor

- design by: Ernesto Gismondi

DIMENSIONS

- Width: **cm 7.6**

- Diameter: cm 61

- Base Width: cm 4.4

- Base Diameter: cm 27

- Max Height from ceiling: cm 200

- Glow Wire Test: 750°

SOURCES INCLUDED

- Category: Led

- Number: 4

- Watt: 6.20W

- Delivered lumens output: 630lm

- Color temperature (K): **2700K**

- CRI: 90

- Color Tolerance: MacAdam 3SDCM

- Efficacy: 102lm/W

- Service Life: 50000-L70

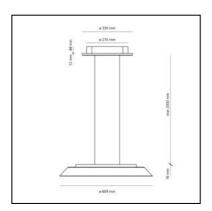


Febe Suspension 2700K - White

Ernesto Gismondi



IP20 (≟) (₹ Dimmerable: +①-



LUMINAIRE

- Watt: **30W**

- Voltage: 220-240V

- Delivered lumens output: 2182Im

- CCT: 2700K - Efficiency: 85%

- Efficacy: 72.73lm/W

- CRI: 90

- Dimmable Typology: Push

DESCRIPTION

In Febe, everything is reduced to a minimum and built around the optical engine that, with maximum yield in minimum thickness, ensures excellent performance to illuminate an entire room. Febe has an elementary shape, yet a rich performance, it focuses on light emission and its formal simplicity makes it almost invisible in space. A uniform light disk protrudes from the surface of the ceiling/wall, the colour frame moves back inwardly and can only be seen from the side. Designed for home environments, its essential shape makes it fit for all spaces.

PRODUCT CODE: 0242W00A

FEATURES

- Article Code: 0242W00A

- Colour: White

- Installation: Suspension

- Material: Methacrylare, polycarbonate

- Series: **Design Collection** - Environment: Indoor

- design by: Ernesto Gismondi

DIMENSIONS

- Width: cm 7.6 - Diameter: cm 61 - Base Width: cm 4.4 - Base Diameter: cm 27

- Max Height from ceiling: cm 200

- Glow Wire Test: 750°

SOURCES INCLUDED

- Category: Led - Number: 4 - Watt: 6.20W

- Delivered lumens output: 630lm - Color temperature (K): 2700K

- CRI: 90

- Color Tolerance: MacAdam 3SDCM

- Efficacy: 102lm/W - Service Life: 50000-L70

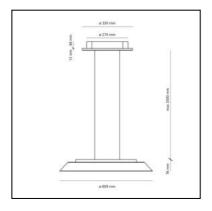


Febe Suspension 3000K - Dove grey

Ernesto Gismondi



IP20 **(€** Dimmerable: **+0**-



LUMINAIRE

- Watt: **30W**

- Voltage: 220-240V

- Delivered lumens output: 2260lm

- CCT: **3000K**- Efficiency: **85%**

- Efficacy: 75.33lm/W

- CRI: 90

- Dimmable Typology: Push

DESCRIPTION

In Febe, everything is reduced to a minimum and built around the optical engine that, with maximum yield in minimum thickness, ensures excellent performance to illuminate an entire room. Febe has an elementary shape, yet a rich performance, it focuses on light emission and its formal simplicity makes it almost invisible in space. A uniform light disk protrudes from the surface of the ceiling/wall, the colour frame moves back inwardly and can only be seen from the side. Designed for home environments, its essential shape makes it fit for all spaces.

PRODUCT CODE: 0242020A

FEATURES

- Article Code: 0242020A

- Colour: **Dove grey**

- Installation: **Suspension**

- Material: Methacrylare, polycarbonate

Series: Design CollectionEnvironment: Indoor

- design by: Ernesto Gismondi

DIMENSIONS

- Width: **cm 7.6**

- Diameter: cm 61

- Base Width: cm 4.4

- Base Diameter: cm 27

- Max Height from ceiling: cm 200

- Glow Wire Test: 750°

SOURCES INCLUDED

- Category: Led

- Number: 4

- Watt: 6.20W

- Delivered lumens output: **653Im**

- Color temperature (K): 3000K

- CRI: 90

- Color Tolerance: MacAdam 3SDCM

- Efficacy: 105lm/W

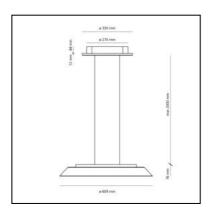
- Service Life: 50000-L70



Febe Suspension 3000K - White

Ernesto Gismondi





LUMINAIRE

- Watt: **30W**

- Voltage: 220-240V

- Delivered lumens output: 2260lm

- CCT: **3000K**- Efficiency: **85%**

- Efficacy: 75.33lm/W

- CRI: 90

- Dimmable Typology: **Push**

DESCRIPTION

In Febe, everything is reduced to a minimum and built around the optical engine that, with maximum yield in minimum thickness, ensures excellent performance to illuminate an entire room. Febe has an elementary shape, yet a rich performance, it focuses on light emission and its formal simplicity makes it almost invisible in space. A uniform light disk protrudes from the surface of the ceiling/wall, the colour frame moves back inwardly and can only be seen from the side. Designed for home environments, its essential shape makes it fit for all spaces.

PRODUCT CODE: 0242000A

FEATURES

- Article Code: 0242000A

- Colour: White

- Installation: Suspension

- Material: Methacrylare, polycarbonate

Series: Design CollectionEnvironment: Indoor

- design by: Ernesto Gismondi

DIMENSIONS

Width: cm 7.6
Diameter: cm 61
Base Width: cm 4.4
Base Diameter: cm 27

- Max Height from ceiling: cm 200

- Glow Wire Test: 750°

SOURCES INCLUDED

Category: LedNumber: 4Watt: 6.20W

Delivered lumens output: 653ImColor temperature (K): 3000K

- CRI: 90

- Color Tolerance: MacAdam 3SDCM

Efficacy: 105lm/WService Life: 50000-L70

