
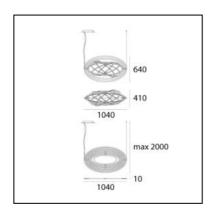
# **Copernico Suspension - Aluminum**

Carlotta de Bevilacqua Paolo Dell'Elce



## 



### LUMINAIRE

- Watt: 30W
- Delivered lumens output: 3686lm
- CCT: **3000K**
- Efficiency: **100%**
- Efficacy: 122.88lm/W
- CRI: 90
- Dimmable Typology: Push

### DESCRIPTION

Suspension lamp, coordinated with the wall lamp model. Nine concentric mobile ellipses obtained from a single aluminium plate support a circuit of 384 white Leds; the ellipses rotate independently on two different axes, enabling the light emission to be directed and numerous spatial configurations to be obtained at the same time. When the device is closed it is completely flat.

### PRODUCT CODE: 1623010A

### FEATURES

- Article Code: 1623010A
- Colour: Aluminum
- Installation: Suspension
- Material: Aluminum
- Series: Design Collection
- Environment: Indoor
- Emission: Diffused, direct, indirect
- design by: Carlotta de Bevilacqua, Paolo Dell'Elce

### DIMENSIONS

- Length: cm 104
- Width: **cm 41**
- Max Height from ceiling: cm 200
- Rotation: 360°

### SOURCES INCLUDED

- Category: Led
- Number: **1**
- Watt: 27,5W
- Delivered lumens output: 3686lm
- Color temperature (K): **3000K**

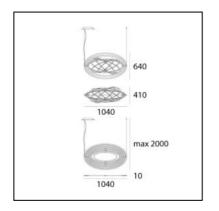


# **Copernico Suspension - Black**

Carlotta de Bevilacqua Paolo Dell'Elce



# IP20 😑 🏽 👬 🔸 💌 💌 Dimmerable: +O-



### LUMINAIRE

- Watt: 30W
- Delivered lumens output: 3686lm
- CCT: **3000K**
- Efficiency: **100%**
- Efficacy: 122.88lm/W
- CRI: 90
- Dimmable Typology: Push

### DESCRIPTION

Suspension lamp, coordinated with the wall lamp model. Nine concentric mobile ellipses obtained from a single aluminium plate support a circuit of 384 white Leds; the ellipses rotate independently on two different axes, enabling the light emission to be directed and numerous spatial configurations to be obtained at the same time. When the device is closed it is completely flat.

### PRODUCT CODE: 1623020A

### FEATURES

- Article Code: 1623020A
- Colour: Metal black
- Installation: Suspension
- Material: Aluminum
- Series: Design Collection
- Environment: Indoor
- Emission: Diffused, direct, indirect
- design by: Carlotta de Bevilacqua, Paolo Dell'Elce

### DIMENSIONS

- Length: cm 104
- Width: **cm 41**
- Max Height from ceiling: cm 200
- Rotation: 360°

### SOURCES INCLUDED

- Category: Led
- Number: **1**
- Watt: 27,5W
- Delivered lumens output: 3686lm
- Color temperature (K): **3000K**

